






Pandemics and Historical Mortality in India

Chinmay Tumbe



Research & Publications W. P. No. 2020-12-03

Pandemics and Historical Mortality in India

Chinmay Tumbe

December 2020

The main objective of the working paper series of the IIMA is to help faculty members, research staff and doctoral students to speedily share their research findings with professional colleagues and test their research findings at the pre-publication stage. IIMA is committed to maintain academic freedom. The opinion(s), view(s) and conclusion(s) expressed in the working paper are those of the authors and not that of IIMA.



INDIAN INSTITUTE OF MANAGEMENT AHMEDABAD

Pandemics and Historical Mortality in India

Chinmay Tumbe*

December 2020

Abstract

This paper presents selected historical mortality statistics of India and analyses their characteristics and trends. Statistics are collated from a wide range of sources as time series at different regional scales, and particularly for the pandemics related with cholera, plague and influenza between 1817 and 1920. The paper analyses rare burial records in 19th century Calcutta, constructs the global distribution of deaths due to pandemic cholera in the 19th and early 20th century, and provides new mortality estimates of the 1918 influenza pandemic in India. The paper also presents a bibliography of over 250 studies on pandemics and historical mortality in India.

*Email: chinmayt@iima.ac.in. Indian Institute of Management Ahmedabad. The author thanks Aasha Eapen and Mrinal Tomar for excellent research assistance. This paper serves as a statistical appendix to the author's book, *The Age of Pandemics, 1817-1920: How they Shaped India and the World* (Harper Collins, 2020).

Introduction

Covid-19 brought 'pandemics' to the centre of the world's attention in 2020. Pandemics have occurred in the past due to several diseases and cholera, plague and influenza, in particular, ravaged the Indian subcontinent in the 19th and early 20th century. This paper provides a factsheet of that era, highlighting the special nature of the period from 1817, marking the onset of the cholera pandemic, to 1920, after which mortality in India, steadily reduced.

Mortality statistics in India appear in a systematic manner from the 1860s as part of the annual reports of the 'Sanitary Commissioner' of British India and indirectly from the decennial Census of India that regularly took place since the 1870s. The analysis of these statistics is usually placed in the field of 'historical demography', and has attracted the attention of several demographers (Davis 1951, Dyson 1989, Dyson 2018) and historians (Klein 1972, Arnold 1993, Guha 2001).

The Sanitary Commissioner reports at the All-India and provincial levels often provided data at the sub-district level such as municipalities and local social groups. Data was presented for the British army, the native army and the general population. By the 1910s, the causes of death were registered under eight categories: Fevers, Respiratory Diseases, Cholera, Dysentery and Diarrhoea, Plague, Smallpox, Injuries, Others. Much of this aggregated data would also be presented in the annual Statistical Abstracts of British India.

Death registration was certainly not perfect in the late 19th and early 20th century and encountered several problems: the reporting of the deaths at the village level was often done by people not well qualified in health matters and during epidemic or pandemic years, the statistical machinery would be overwhelmed and break down. Further, the Sanitary Commissioner reports usually covered only British India and left out the princely states, which held around 40% of the land and 20% of the population in the Indian subcontinent. The Census of India did cover the princely states, and thus provided valuable information, even if the statistics were not collected as frequently as the Sanitary Commissioner reports. As Dyson (1989) has argued, the historical mortality statistics of India can be fruitfully used by researchers when due consideration is given to the weaknesses of the data generating process.

The rest of this paper is arranged as per the following Sections:

- 1. The Mortality Transition of India
- 2. Calcutta South Park Street Cemetery Burial Records
- 3. Cholera
- 4. Smallpox
- 5. Plague
- 6. Influenza
- 7. Rainfall and Rice Prices in India
- 8. Major Demographic Disasters in the Indian Subcontinent
- 9. Deaths due to Pandemics, 1817-1920
- 10. Selected Bibliography on Pandemics and Historical Mortality in India
- 11. References

1. The Mortality Transition of India

Demographers have recognized the significance of the mortality transition (from high death rates to low death rates) in fostering the overall demographic transition of a region. Fig. 1.1 shows that the death rate of India was high and increasing in the 1890s, peaked in the 1911-1921 decade at around 45 deaths per 1,000 people per year, and steadily declined thereafter over the course of the twentieth century to a level of under 10 in recent years. Birth rates fell much later and India's natural growth rates therefore picked up since the 1920s and began falling only in the closing decades of the 20th century.

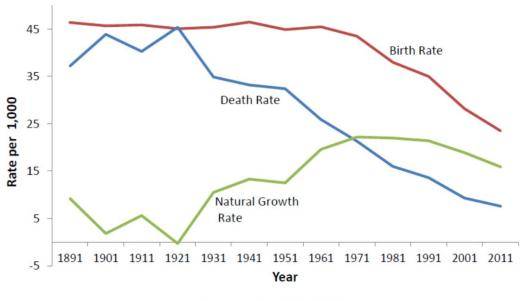


Figure 1.1: The Demographic Transition of India, 1901-2011

Source: Dyson (2004) and SRS statistics.

Chart from Chinmay Tumbe (2016), "Urbanization, Demographic Transition and the Growth of Cities in India, 1870-2010". IGC Working Paper.

The 1920s therefore mark a critical inflection point in India's mortality transition. Several theories have been brought forward to explain this mortality decline. Davis (1951) had pointed out to better control over famines by development of rail, roads and irrigation and also the role of modern medicine in controlling epidemic disease. Klein (1990) claimed that there was better immunity due to changes in host-parasite relations. Guha (1991) argued that climatic change since the 1920s towards less monsoon variability improved nutrition balance and thus reduced overall mortality. Other factors for improvement were "the withdrawal of the plague, the non-recurrence of the lethal influenza, and perhaps by public health measures that checked *kala azar*, cholera and smallpox" (Guha 1991, p. 387).

Fig. 1.2 shows that at the All-India level, death rates were steadily rising since the 1870s, and began to fall steadily after 1908, with the influenza pandemic year of 1918 causing a one-time massive spike in mortality, after which mortality resumed its downward trajectory.

Another interpretation of the chart is that the half-century period 1870-1920 was unusually lethal in Indian history, and that death rates in the 1920s and 1930s only reflected levels that presumably prevailed before the 1870s. A comparison with Fig. 7.1 on rainfall shows that this period did display extreme climatic variations with three of the worst droughts in recorded history (in 1877, 1899 and 1918).

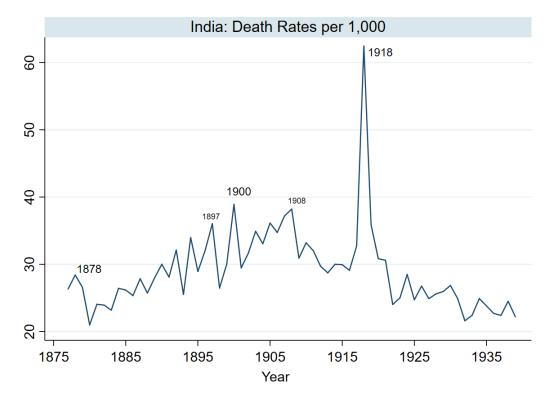


Figure 1.2: Death Rate of India, 1877-1939

Source: Statistical Abstracts of British India.

Figs. 1.3a and 1.3b shows the causes of death over time. 'Fevers' contributed to the highest number of deaths in this period, reflecting mostly malaria (especially in 1908) and in 1918, influenza. Since 1903, respiratory diseases (reflecting Tuberculosis) were classified as a separate category and showed an increasing trend over time.

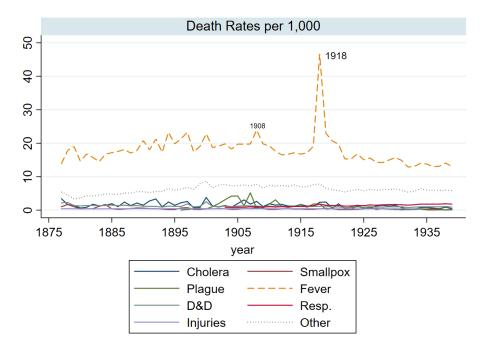
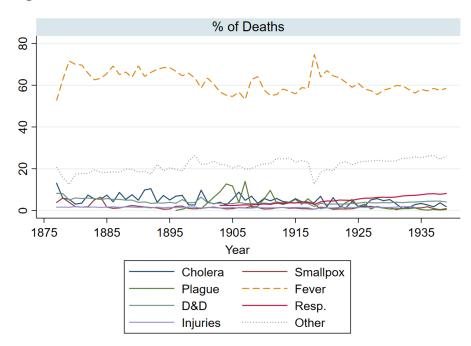


Figure 1.3a: Causes of Death, 1877-1939

Figure 1.3b: Causes of Death as % of Total Deaths, 1877-1939



Source: Statistical Abstracts of British India. Resp.= Respiratory Diseases [Category since 1903], D&D = Dysentery & Diarrhoea, Plague category since 1896.

Rural vs. Urban Death Rates

Rural and urban death rates tracked each other closely between the 1890s and 1940, with urban death rates outstripping rural death rates for most of the period. As Fig. 1.4 shows, the only year in those five decades when the rural death rate was significantly higher than the urban death rate was in 1918, the year of the influenza pandemic. One caveat is that the lower rural death rates could also represent under-registration of deaths.

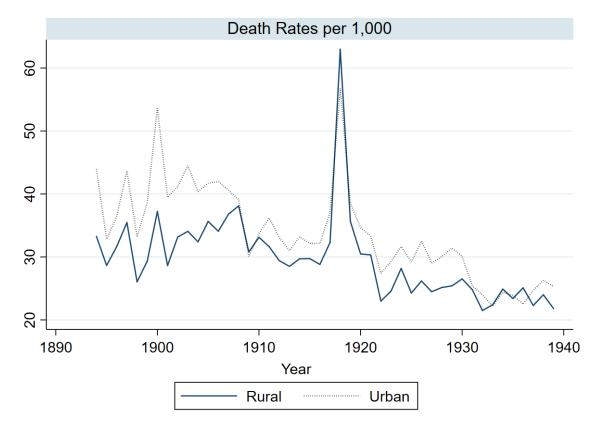


Figure 1.4: Rural and Urban Death Rates in India, 1890s-1940

Source: Statistical Abstracts of British India.

Fig. 1.5 shows that urban death rates plummeted faster than rural death rates in the third quarter of the twentieth century such that by the 1970s, the urban death rate was nearly double the rural death rate. This urban-rural difference steadily narrowed down from the 1970s to 2011.

The urban-rural fertility differential did not however narrow down, opening up a demographic divergence between urban and rural natural growth rates that contributed to slower urbanization in this period (Tumbe 2016).

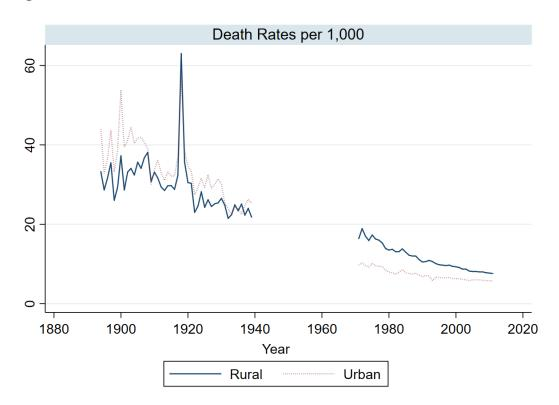


Figure 1.5: Rural and Urban Death Rates in India, 1890s-1940 & 1971-2011

Source: Statistical Abstracts of British India, Sample Registration Statistics, 1971-2011.

Mortality in the Popular Discourse

The mortality transition of India can also be captured in the popular discourse. Table 1.1 shows the relative frequencies of the words denoting key epidemics in the English daily *Times of India* (See Tumbe 2019 for the research method). The word 'death' appeared in around 10-11% of all articles published in the daily between the 1830s and 1910s and begins to fall thereafter, in line with the observed data on mortality statistics. Similarly, 'famine' appears strongly in the 1870s, 1890s and 1900s, in line with the observation on deficient rainfall. It also sharply reduces after 1920 (barring the 1940s Bengal Famine period).

Despite malaria being the biggest killer, it was cholera that captured the popular discourse in the 19th century until the 1890s after which plague held sway until the 1920s. Cholera, Plague and Influenza appeared in over 3% of all the articles published in the daily before the 1920s, after which there was a sharp reduction.

	Total TOI				Small		Kala					Yellow		Five	Three
Decade	Articles	Influenza	Cholera	Plague	Pox	Malaria	Azar	Famine	Pandemic	Epidemic	TB	Fever	Death	Diseases	Diseases
1830s	3,095	0.03	1.58	0.52	0.10	0.10		1.26		0.23		0.10	10.8	2.3	2.1
1840s	21,536	0.05	2.49	0.47	0.45	0.15		0.85		0.50		0.06	12.1	3.6	3.0
1850s	20,449	0.01	2.06	0.32	0.50	0.17		0.57		0.48		0.06	10.3	3.1	2.4
1860s	15,425	0.00	2.91	0.48	0.45	0.22		1.94		0.70		0.09	9.9	4.1	3.4
1870s	80,594	0.01	2.02	0.31	0.69	0.09		4.41		0.53		0.07	10.2	3.1	2.3
1880s	123,209	0.03	2.54	0.25	0.95	0.08		1.40		0.53	0.01	0.09	11.3	3.9	2.8
1890s	103,325	0.48	1.83	4.58	0.46	0.12	0.00	2.55	0.00	1.09	0.04	0.07	11.9	7.5	6.9
1900s	154,287	0.16	1.39	4.84	0.67	0.39	0.01	2.87	0.00	0.90	0.09	0.09	11.4	7.4	6.4
1910s	172,539	0.47	1.43	2.90	1.02	0.60	0.02	1.58	0.01	0.89	0.29	0.07	10.7	6.4	4.8
1920s	225,043	0.54	0.89	1.30	0.64	0.54	0.03	0.96	0.01	0.86	0.23	0.03	9.4	3.9	2.7
1930s	344,664	0.20	0.72	0.72	0.32	0.40	0.01	0.54	0.00	0.67	0.33	0.04	7.5	2.4	1.6
1940s	181,776	0.06	0.41	0.32	0.10	0.25	0.00	1.04	0.00	0.39	0.20	0.02	5.5	1.1	0.8
1950s	312,282	0.12	0.27	0.12	0.08	0.20	0.00	0.69	0.00	0.32	0.22	0.03	4.2	0.8	0.5
1960s	262,993	0.05	0.19	0.09	0.06	0.10	0.00	0.49	0.00	0.21	0.13	0.02	4.2	0.5	0.3
1970s	261,412	0.04	0.21	0.11	0.06	0.18	0.01	0.58	0.00	0.23	0.15	0.01	5.1	0.6	0.4
1980s	314,753	0.03	0.14	0.13	0.02	0.16	0.01	0.39	0.00	0.24	0.15	0.02	6.3	0.5	0.3
1990s	425,896	0.03	0.10	0.29	0.02	0.24	0.01	0.20	0.02	0.32	0.16	0.02	6.0	0.7	0.4
2000s	574,056	0.10	0.05	0.16	0.01	0.22	0.00	0.08	0.08	0.27	0.13	0.04	5.4	0.5	0.3
Total	3,597,334	0.14	0.58	0.76	0.24	0.26	0.01	0.81	0.02	0.45	0.17	0.04	6.9	2.0	1.5

Table 1.1: Percentage of articles in the Times of India (TOI) newspaper, with the following words:

Note: 1830s decade= 1838, 1839; 1840s decade= 1840-1849 and similar for remaining decades; TB= Tuberculosis, Five Diseases= Influenza, Cholera, Plague, Small Pox, Malaria; Three Diseases= Influenza, Cholera, Plague.

Source: ProQuest Times of India Digital Database.

Regions

The All-India statistics on mortality mask significant variation across regions over the years and for different diseases.

Fig. 1.6 shows south India, proxied by the Madras Presidency, to reside in a low-pressure mortality regime (Dyson 2018) throughout 1877-1939 barring the 1877 famine period and 1918 influenza pandemic. It poses an important counterpoint to existing theories on the mortality transition in India after the 1920s by pointing out that mortality barely rose or fell during this long period, and presumably starting falling only after the 1930s.

India's overall mortality transition thus needs to be seen in region-specific terms. Fig. 1.6 shows that the rise and fall in mortality occurs in regions outside south India. As will be seen in later sections, a large part of this regional trend can be explained by the presence or absence of cholera, plague and influenza, and perhaps malaria in specific time periods.

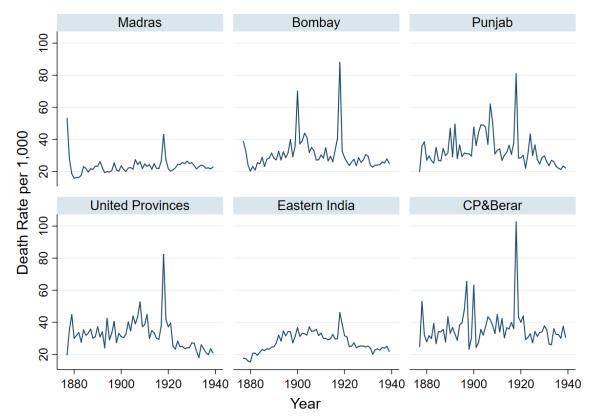


Figure 1.6: Death Rates in India: Regions, 1877-1939

Source: Statistical Abstracts of British India. Eastern India refers to Bengal, Bihar & Orissa and Assam.

Fig. 1.7 shows the remarkable consistency of 'fever' related death rates in the Madras Presidency over nearly 60 years. In most regions, it does not exhibit a general upward trajectory and prominently spikes up during the 1918 influenza pandemic year.

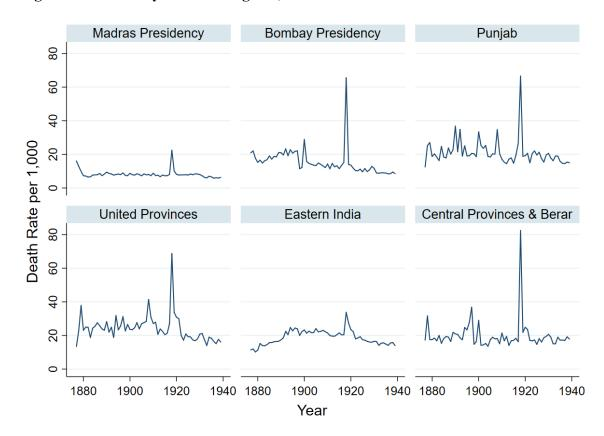


Figure 1.7: Death by 'Fever': Regions, 1877-1939

Source: Statistical Abstracts of British India. Eastern India refers to Bengal, Bihar & Orissa and Assam.

Fig. 1.8 shows that India's overall increase in mortality in the late 19th century could be significantly driven by the rise in deaths due to 'other causes', which notably coincides with the famine years. This could suggest better registration of deaths or the difficulty in classifying deaths during a period of rising mortality.

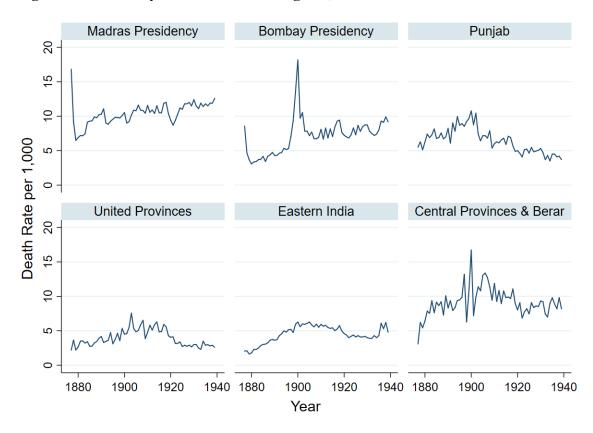


Figure 1.8: Death by 'Other Causes': Regions, 1877-1939

Source: Statistical Abstracts of British India. Eastern India refers to Bengal, Bihar & Orissa and Assam.

Fig. 1.9 shows that after 'respiratory diseases' (reflecting Tuberculosis among others) was classified as a separate category in 1903, it began to rise steadily in Madras and Bombay Presidencies, but had little upward movement in Punjab and United Provinces.

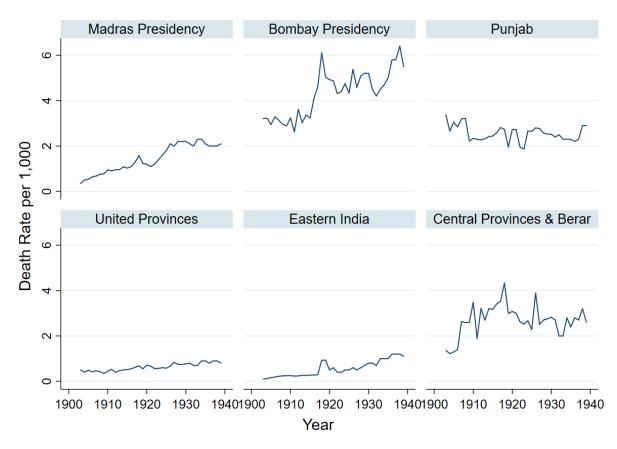
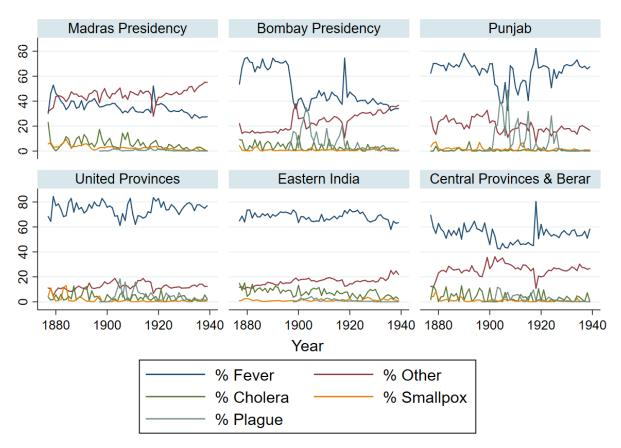
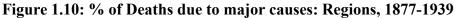


Figure 1.9: Death by Respiratory Diseases: Regions, 1903-1939

Source: Statistical Abstracts of British India. Eastern India refers to Bengal, Bihar & Orissa and Assam.

Fig. 1.10 shows the significance of 'other' causes to be of greater significance than the 'fever' category in Madras Presidency, in stark contrast to other regions of India, where 'fevers' are by far the most important cause of death. It also shows the significance of cholera for southern and eastern India, and plague in the Bombay Presidency and Punjab for certain time periods.





Source: Statistical Abstracts of British India. Eastern India refers to Bengal, Bihar & Orissa and Assam.

Fig. 1.11 displays the vital rates calculated by Tim Dyson for Berar in central India, which shows that the major part of the mortality transition began only after the 1930s. It also shows the mortality spikes for 1878 and 1900, after the droughts of 1877 and 1899 and the mortality spike for 1918 reflecting the drought of 1918 as well as the influenza pandemic.

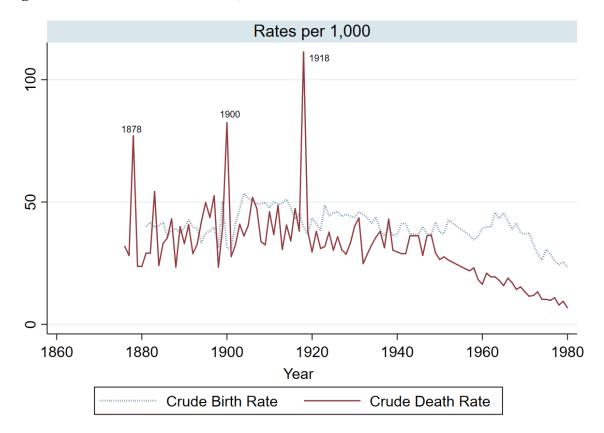


Figure 1.11: Vital Rates for Berar, 1876-1980

Source: Dyson (1989) adjusted rates series, Statistical Abstract of British India for unadjusted crude death rate for 1876-79.

2. Calcutta's South Park Street Cemetery Burial Records

Burial records have been frequently used by researchers to study historical demography in Europe. In India, the predominant practice of cremation among Hindus left behind few records on mortality but burial records, especially among Christian communities, do exist. James and Rajan (1998) studied parish records in Kerala using data from the early twentieth century to compute a time series on vital statistics. Nelson Soy's ongoing doctoral dissertation in historical demography at IIPS, Mumbai, also makes use of parish records.

An important source of burial records in the 19th century is preserved in a booklet available at the counter of Calcutta's South Part Street Cemetery (BACSA 1992). To the best of the author's knowledge, this is the first time that this dataset is being studied.

Also known as the 'The Great Cemetery', the South Park Street Cemetery was mostly used by Britishers who lived in colonial Calcutta. The British community was a small subset of the overall population of Calcutta which grew to over half a million over the course of the 19th century. The population of the 'Park Street' locality was 4,968 as per the 1881 Census of the Town and Suburbs of Calcutta (Table III-IV), of which 1,278 were enumerated as Christians (728 male, 550 female). The male-dominance reflected the migration patterns of British army and civil service officials who circulated between India and Britain.

The burial records show over 3,200 points marked in the cemetery, spanning the years 1768 to 1926, though the cemetery had reached near-saturation by 1870. Of these, the age can be verified for over 2,200 individuals. Females were identified in the dataset by the titles used such as 'Miss' or by the name and around 40% of the records could be classified as being female. Table 2.1 shows that 20% of deaths were recorded in the 0-9 age group category and 8% in the 10-19 age group category, reflecting high child mortality of those times. While the overall population was male-dominated, as also reflected in the deaths, the sex ratio of mortality in the early-childbearing ages of 10-19 shows a distinct female bias, underscoring high maternal mortality.

	Т	% of Total Deaths					
Age Group	Male	Female	Total	Sex Ratio	Male	Female	Total
09	250	209	459	836	19	22	20
1019	79	110	189	1392	6	12	8
2029	258	239	497	926	19	26	22
3039	281	156	437	555	21	17	19
4049	226	93	319	412	17	10	14
5059	129	46	175	357	10	5	8
60plus	114	84	198	737	9	9	9
Total	1337	937	2274	701	100	100	100
60plus	129 114 1337	46 84 937	198 2274	357 737 701	9 100	5 9 100	10

Table 2.1: Age-Sex Characteristics of South Park Street Cemetery Burial Records

Notes and Sources: BACSA (1992) analysis; Sex Ratio is females per 1,000 males.

Table 2.2 and Figure 2.1 shows the time series on burial records at the cemetery. It shows that the cemetery gained traction in usage from the 1780s, which lasted until the 1860s. It also shows that from 1817, the year usually marked as the onset of the cholera pandemic, deaths doubled from the average of 20s per year to 40s and 50s thereafter, until the early 1840s. 1833, another major cholera outbreak year, witnessed 83 burials, the highest recorded in this dataset. The burial records therefore preserve an important imprint of the 19th century cholera pandemic.

Year	Records	Year	Year	Records	Year	Year	Records
1768	2	1803	26	1835	52	1867	5
1769	1	1804	28	1836	46	1868	8
1772	2	1805	18	1837	40	1870	3
1773	2	1806	19	1838	31	1871	2
1774	3	1807	32	1839	43	1872	3
1776	5	1808	32	1840	55	1873	2
1777	2	1809	19	1841	39	1875	1
1778	1	1810	30	1842	28	1876	2
1779	7	1811	17	1843	24	1877	3
1780	6	1812	30	1844	36	1878	2
1781	9	1813	24	1845	28	1879	4
1782	13	1814	20	1846	20	1880	1
1783	8	1815	21	1847	18	1881	2
1784	5	1816	22	1848	21	1882	3
1785	6	1817	42	1849	16	1883	3
1786	7	1818	50	1850	26	1884	2
1787	13	1819	73	1851	21	1885	2
1788	23	1820	59	1852	17	1887	2
1789	11	1821	63	1853	12	1888	2
1790	16	1822	59	1854	7	1889	5
1791	12	1823	68	1855	17	1890	4
1792	10	1824	77	1856	11	1891	3
1793	10	1825	67	1857	13	1892	4
1794	11	1826	54	1858	9	1893	2
1795	8	1827	59	1859	9	1894	1
1796	9	1828	53	1860	9	1895	1
1797	7	1829	42	1861	8	1896	1
1798	11	1830	50	1862	6	1898	2
1799	12	1831	42	1863	10	1926	1
1800	11	1832	61	1864	3		
1801	19	1833	83	1865	10		
1802	15	1834	67	1866	5	Total	2,450

 Table 2.2: Number of Burials by Year of Death, 1768-1926

Notes and Sources: BACSA (1992) analysis.

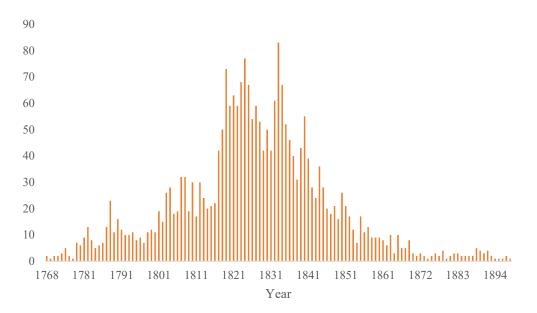


Figure 2.1: Number of Burials by Year of Death at the South Park Street Cemetery

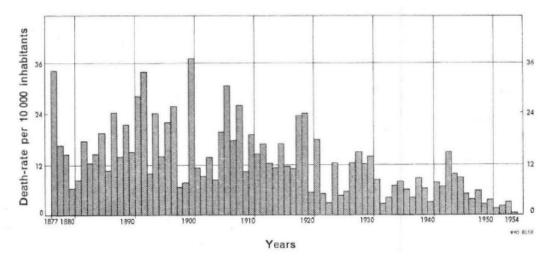
3. Cholera

Cholera is considered to be endemic in Bengal and some other parts of India and its symptoms of painful diarrhoea and vomiting followed by rapid death, have been noted in the Indian subcontinent since at least the 16th century (Pollitzer 1959). However, a particularly virulent strain of *Cholerae Vibrio*, the disease-causing bacteria, appears to have broken out in 1817, which swept across the world in the 19th century.

Cholera is primarily a water-borne disease spread by the faecal-oral transmission method and hence, clean water supplies constitutes a major preventive check on the spread of the disease. In recent research, food-borne transmission has also been detected (Hamlin 2009). The treatment through oral rehydration was perfected only in the twentieth century, drastically cutting down case-fatality rates from over 50% to negligible levels.

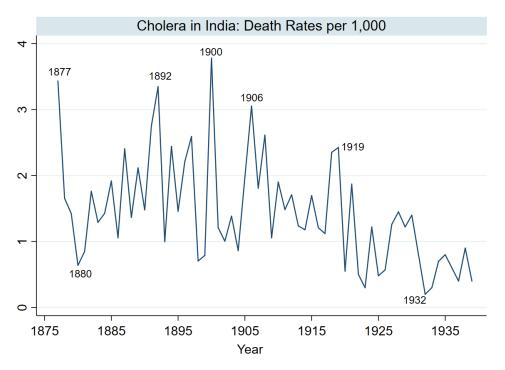
Cholera claimed roughly 5% of all deaths in British India in the late 19th and early 20th century. Figures 3.1 and 3.2 shows the evolution of the death rate, dipping substantially in the second quarter of the 20th century.

Figure 3.1: Pollitzer Series on 'Annual Cholera Death-Rate in India, 1877-1954', per 10,000 persons



Source: Pollitzer (1959, Fig 6., p. 78).

Cholera was closely associated with famines and thus cholera deaths were higher in the famine years of 1877 and 1900 (Arnold 1989), as depicted in Fig 3.2. Cholera death rates rose in the last two decades of the 19th century, peaked in 1900, and began a downward slide from roughly 1910. Table 3.1 shows that annual cholera-deaths in British India hovered above 300,000 between 1880 and 1920, after which it began falling, and sharply reducing in the 1950s.





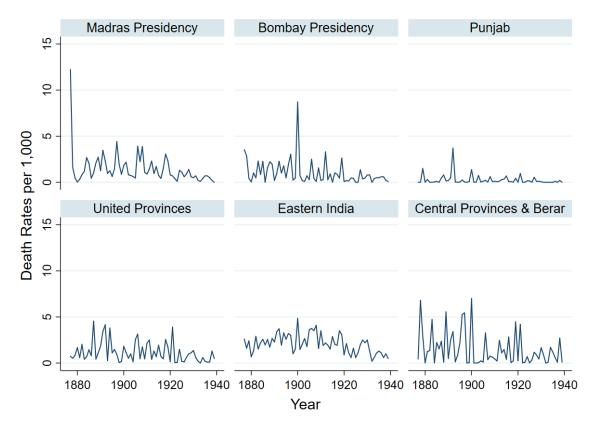
Source: Statistical Abstracts of British India.

			Avg. Annual	
	Decennial		Cholera	Expressed as a
	Average of		Mortality	% of the 1874-
Period	Annual Deaths	Period	Rate	1899 figure
1865-1870 (6 years)	146,998	1874-1899	1.68	
1871-1880	218,033	1900-1924	1.58	94
1881-1890	301,040	1925-1947	0.74	44
1891-1900	444,923	1948-1963	0.17	10
1901-1910	374,298	1963-1968	0.0017	0.1
1911-1920	350,631			
1921-1930	243,467			
1931-1940	144,147			
1941-1950	214,512			
1951-1960	53,023			

Source: Arnold (1989, Table 1-2, p. 264-5). Figures in second column exclude Burma and princely states. They also exclude East Bengal for 1946-9 and include Pakistan for 1947-60. Figures in next fourth column: Figures for 1874-1947 refer to British India and 1948-1968 refer to India and Pakistan.

Cholera death rates however varied substantially across regions, with Bengal exhibiting the highest rates, followed by Central Provinces & Berar and the Madras Presidency and other areas and Punjab showing the lowest rates. Fig 3.3 and Table 3.2 show this in greater detail.

Figure 3.3: Cholera Death Rates in India: Regions, 1877-1939



Source: Statistical Abstracts of British India. Eastern India refers to Bengal, Bihar & Orissa and Assam.

Region	1877-1910	1911-1939	1877-1939
British India	1.8	1.0	1.4
Madras Presidency	1.9	0.9	1.4
Bombay Presidency	1.4	0.6	1.0
Punjab	0.3	0.2	0.3
United Provinces	1.4	0.9	1.2
Eastern India	2.5	1.6	2.1
Central Provinces & Berar	1.8	1.0	1.5
Burma	1.2	0.4	0.9

 Table 3.2: Average Cholera Death Rates per 1,000, across regions, 1877-1939

Source: Statistical Abstracts of British India. Eastern India refers to Bengal, Bihar & Orissa and Assam. Data for Burma until 1934.

Cholera death rates were the highest in Bengal over the long run, reflecting the endemic character of the disease in that region. Fig 3.4 shows a gradual fall in death rate is observed in the 20th century, with one large spike in 1943 during the Bengal famine. Fig 3.5 shows a sharp fall in cholera deaths in Calcutta after the 1860s, as filtered water supply commenced from November 1869 (Klein 1973, p. 650).

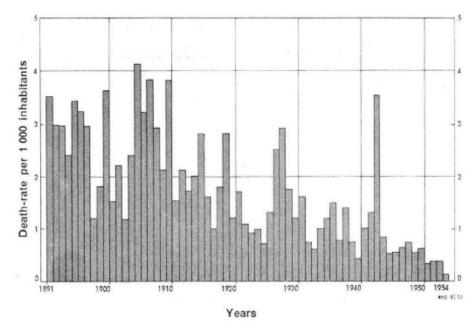
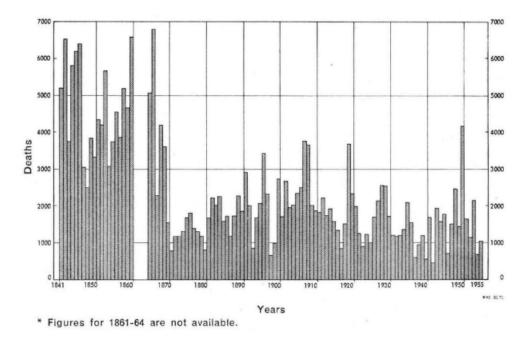


Figure 3.4: Pollitzer's series on 'Annual Cholera Death-Rate in Bengal, 1891-1954'

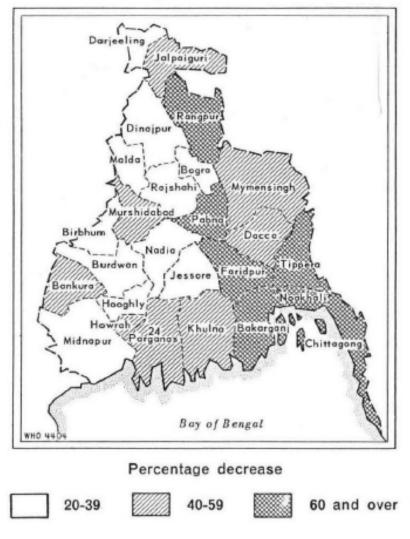
Source: Pollitzer (1959, Fig 11, p. 89).

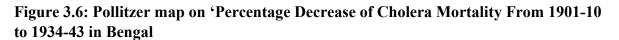
Figure 3.5: Pollitzer's series on 'Annual Cholera Deaths in Calcutta, 1841-1955'



Source: Pollitzer (1959, Fig 13, p. 94).

Fig 3.6 shows the fall in cholera death rates in Bengal in the early 20th century.





Source: Pollitzer (1959, Fig 12, p. 90).

While cholera was higher in Bengal than most other parts of India, it also varied within, as shown in Table 3.3. The cholera outbreak of 1817 is considered to have started from Jessore, which continued to show relatively higher rates of cholera death rates in the early 20th century, whereas cholera was virtually absent in the hilly areas of Darjeeling.

Recent research shows that environmental factors do play a role in shaping the behaviour of *Cholerae Vibrio*, and thus the intensity of cholera outbreaks (Hamlin 2009).

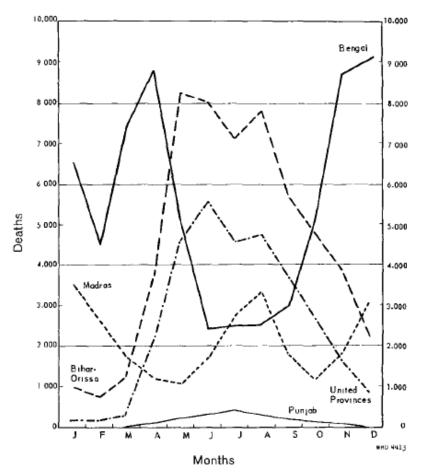
Districts	Average deati popu	Percentage decrease	
	1901-10	1934-43	from 1901-1 to 1934-43
Burdwan	2.65	0.86	67.5
Birbhum	2.89	0.94	67.5
Bankura	1.65	0.77	53.3
Midnapore	3.26	0.83	74.5
Hooghly	2.27	0.81	64.3
Howrah	4.14	1.71	58.7
24 Parganas	4.04	1.70	57.9
Calcutta	2.91	1.00	75.6
Nadia	3.61	1.22	66.2
Murshidabad	2.65	1.08	59.2
Jessore	3.17	1.23	61.2
Khulna	3.09	1.46	52.8
Rajshahi	3.28	0.80	75.6
Dinajpur	0.89	0.25	71.9
Jalpaiguri	0.95	0.49	48.4
Darjeeling	0.32	0.04	87.5
Rangpur	1.48	1.02	31.1
Bogra	2.43	0.66	72.8
Pabna	2.92	1.90	34.9
Malda	2.53	0.50	80.2
Dacca	2.96	1.64	44.6
Mymensingh	3.10	1.30	58.1
Faridpur	2.76	2.08	24.6
Bakarganj	3.47	2.51	27.7
Chittagong	1.54	1.23	20.1
Noakhali	2.63	1.73	34.2
Tippera	2.06	1.53	25.7
Bengal	2.73	1.27	53.5

Table 3.3: Pollitzer series on 'Decrease in Cholera Mortality Rate from 1901-10 to 1934-43 by districts in Bengal'

Source: Pollitzer (1959, Table XV, p. 91).

Cholera mortality exhibited tremendous seasonality, which varied across regions, as shown in Fig. 3.7. In Bengal, deaths would start picking up in September, peak in December, fall in Jan-Feb, again rise in March-April, before declining to lows in August.





Source: Pollitzer (1959, Fig 2, p. 55).

On the basis of cholera death occurrence, Leonard Rogers, credited with contributing to the intravenous treatment of cholera, created a map on endemic and epidemic areas of cholera, and related this with humidity levels arguing that cholera was suppressed by low absolute humidity. Fig 3.8 below reproduces this map. The data for princely states is absent and marked as vacant spaces on the map.

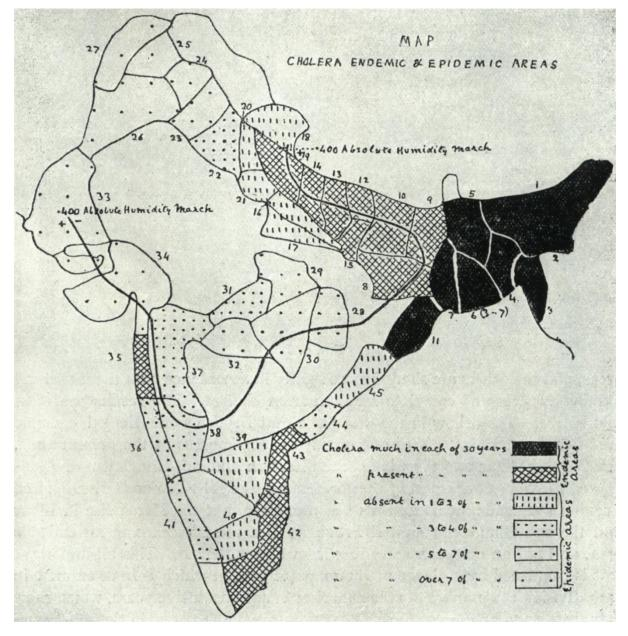


Figure 3.8: Rogers map on Cholera Endemic & Epidemic Areas in India

Source: Rogers (1927, Fig 8, p. 329).

A similar map was provided by R. Pollitzer, reproduced below in Fig 3.9.



Figure 3.9: Pollitzer's map on 'Cholera Endemicity Level in India and Pakistan, 1901-45'

The endemicity level is shown in relation to the river system by the variation in the density of the dots. This level is expressed by the average annual cholera death-rate during the fifteen years of lowest incidence in the period 1901-45.

Source: Pollitzer (1959, Fig 1, p. 53).

The symptoms for cholera and dysentery & diarrhoea were similar and they could have been reporting errors between the two. Fig 3.10 shows that the death rates for the two series are somewhat correlated (Correlation Coefficient= +0.6) and track each other well in famine years in which case, both would spike up. This correlation was particularly strong for Bombay Presidency and Central Provinces and Berar and weak elsewhere.

While cholera death rates were usually higher, by the 1930s, this pattern had flipped.

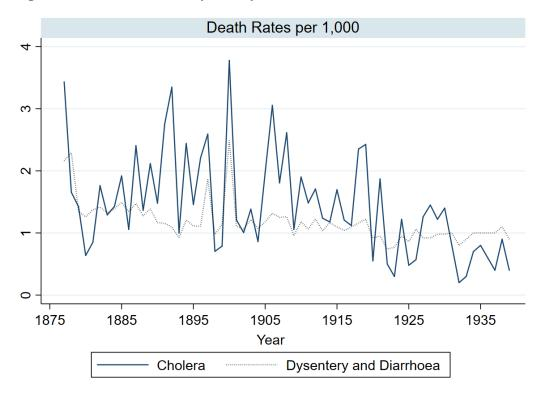
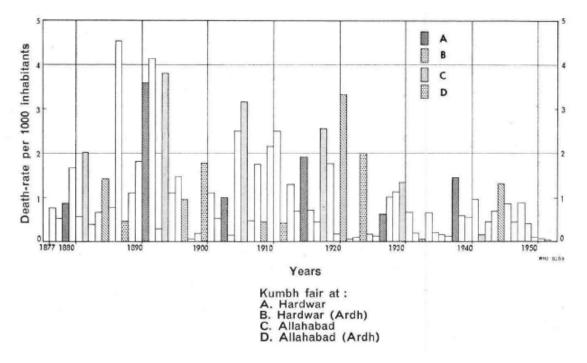


Figure 3.10: Cholera and Dysentery & Diarrhoea Death Rates in India, 1877-1939

Source: Statistical Abstracts of British India.

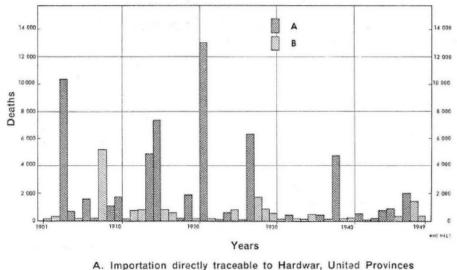
Military campaigns and pilgrimage routes were often identified as the key ways of cholera transmission in India. R. Pollitzer posited a close relationship with the Kumbh fairs that drew in millions, and cholera death, reproduced below in Figs 3.11 and 3.12.

Figure 3.11: Pollitzer series on 'Annual Cholera Death-Rate in the United Provinces and Influence of Kumbh Fairs, 1877-1952'



Source: Pollitzer (1959, Fig 7, p. 80).

Figure 3.12: Pollitzer series on 'Annual Cholera Deaths in the Punjab, 1901-49, and Sources of Infection'



B. Other sources of infection

Source: Pollitzer (1959, Fig 8, p. 81).

The Cholera Pandemic/s

Table 3.4 shows the dates of the cholera pandemics provided by different authors. Except for the most recent one which is said to have begun in Indonesia, most of the cholera pandemics are said to have originated in India, though this interpretation is now undergoing revision (Hamlin 2009). Recent research on cholera in Japan shows that it is likely that cholera became endemic there over time, and that each outbreak need not have been linked to India as was previously thought (Johnston 2019). This paper builds on this perspective to suggest that the traditional 'six' cholera pandemics from 1817 to the 1920s should be seen as being nested within one large cholera pandemic (Tumbe 2020).

Pandemic	Reinhard	Pollitzer	Sticker		
No.	Speck (1993)	(1959)	(1912)	Hirsch (1883)	Haeser (1882)
				1817-23; 1826-	1816-23; 1826-
1	1817-1823	1817	1817-38	37	37
2	1827-1837	1829	1840-64	1846-63	1840-50
3	1839-1855	1852			1852-60
4	1863-1874	1863	1863-75	1865-75	1863-1873
5	1881-1896	1881	1881-96		
6	1899-1923	1899	1899-		
7	1961-				

Table 3.4: The 'Seven' Cholera Pandemic Periods as per Different Researchers

Notes: The data for Sticker, Hirsch and Haeser, come from Pollitzer (1959, Table 1, p. 17).

The spread of the cholera pandemic is presented through a series of maps created by Leonard Rogers for different time periods, reproduced in Figs 3.13-3.19. These maps however do not show the spread to the Americas, Africa and East Asia.

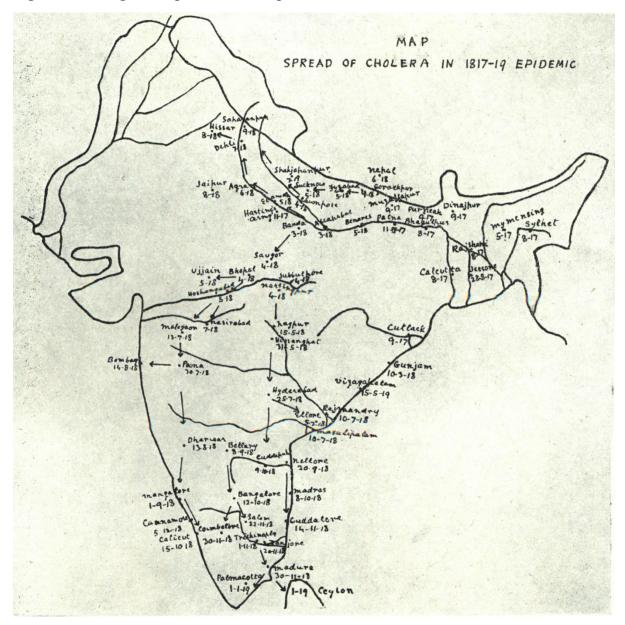


Figure 3.13: Rogers Map on Cholera Spread in India, 1817-19

Source: Rogers (1927, Fig. 1, p. 323).

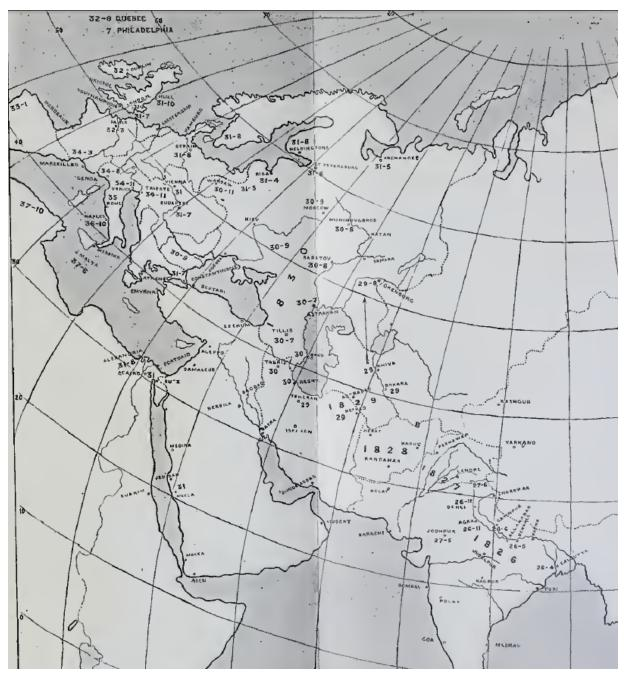


Figure 3.14: Rogers Map on 1826-37 'Epidemic in India, Afghanistan, Persia, Europe and America'

Source: Rogers (1911, Map1).



Figure 3.15: Rogers Map on 1840-9 'Epidemic in India, China, Europe and America'

Source: Rogers (1911, Map 2).



Figure 3.16: Rogers Map on 1848-53 'Epidemic in India, Persian Gulf, Europe and America'

Source: Rogers (1911, Map 3).



Figure 3.17: Rogers Map on 1863-6 'Epidemic in India, Arabia, Egypt, Europe and America, as well to Africa in 1868-9'

Source: Rogers (1911, Map 4).

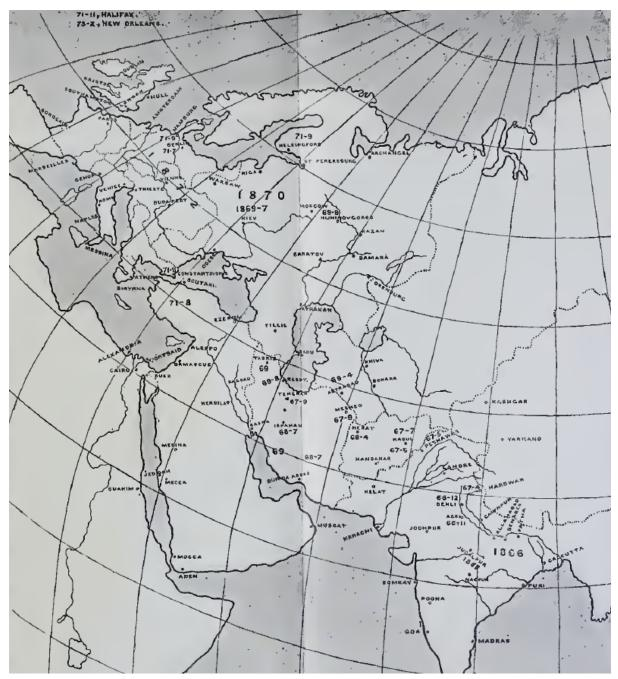


Figure 3.18: Rogers Map on 1866-70 'Epidemic in India, Afghanistan, Persia and Europe'

Source: Rogers (1911, Map 5).



Figure 3.19: Rogers Map on 1892-94 'Epidemic in India, Afghanistan, Persia and Europe'

Source: Rogers (1911, Map 6).

Table 3.5 presents conservative estimates of deaths in the cholera pandemic around the world between 1817 and 1920, with detailed notes presented below it. A key difficulty in arriving at a global total is the treatment of cholera deaths in India, where the disease was mostly endemic. Accordingly, we provide estimates for India as endemic (31 million) and epidemic (8 million) deaths and consider only the epidemic deaths for the global total on cholera pandemics. India comprised around 40% of cholera pandemic deaths, and around 80% of all cholera-related deaths between 1817-1920, when overall, around 50 million died to due cholera. The cholera pandemic between 1817 and 1920, claimed around 20 million lives, 8 million in India alone and over 11 million elsewhere. Russia was hit substantially with millions of lives lost due to cholera. Egypt perhaps suffered the most due to cholera, as a share of its population.

Region		Deaths, Millions	% of World Total	Population in 1870 (Millions)	Deaths/ Population in 1870, %
Asia		11.5	61	765	1.5
	India (Epidemic)	8.0	42	253	3.2
	China	1.0	5	358	0.3
	Japan	0.4	2	34	1.2
	Thailand	0.4	2		
	Burma	0.4	2		
	Philippines	0.3	2		
	Rest of Asia	1.0	5		
Europe		5.8	30	328	1.8
	Russia	3.0	16	88	3.4
	Spain	0.6	3	16	3.8
	Hungary	0.5	3		
	France	0.3	2	38	0.8
	Germany	0.2	1	39	0.5
	UK	0.15	1	31	0.5
	Rest of Europe	1.0	5		
Africa		1.0	5	90	1.1
	Egypt	0.6	3	6	10.0
	Rest of Africa	0.4	2		
North America		0.2	1	40	0.5
South America		0.5	3	40	1.3
Oceania		-			
World Total		19.0	100	1272	1.5
World ex-India		11.0		1019	1.1
India (Endemic 31m	1 /	39.0		253	15.4
World*= World Tota	l+ Endemic India				
(31m)	1	50.0		1272	3.9
India (Endemic + Epi World*	demic) as % of		78		

Table 3.5: Estimates of Cholera Pandemic Deaths (1817-1920) Worldwide

Notes to Table 3.5

The mortality figures are taken from a wide range of sources on the history of cholera in the 19th century, but primarily from Pollitzer (1959, Ch. 1 & 2)'s textual description. Where two estimates exist for the same event, the lower number has been taken. Thus, the estimates presented in Table 3.5 are lower-bounds.

Population figures for 1870 are taken from Maddison (2007, Table A1, p. 376), except for Egypt, which is from McCarthy (1976, Table 20, p. 20).

Cholera mortality for a few specific regions which had large mortality and are thus critical for the 'world total', are derived as follows:

India

Total Registered Deaths due to cholera in British India (ex-Burma) from 1877-1920 amounted to 16.5 million (Various Statistical Abstracts of British India).

Based on a close reading of the time series for 1877-1920, it was observed that about 300,000 deaths occurred on average, every year, even when there was no epidemic reported in the non-endemic regions such as Punjab. Such endemic deaths would have been lower between 1817-1877 as the population base of India was smaller. On the other hand, the reported deaths exclude the princely states of India and suffered from under-registration. Taken together, we estimate 300,000*104=31 Million as the figure for endemic cholera-related deaths in the Indian subcontinent for the period 1817-1920.

To find out the epidemic component, we again analyse the 1877-1920 series and find that of the 16.5 million reported deaths, endemic deaths (assuming 300,000 deaths per annum) totalled 13.2 million and the balance of 3.3 million could be considered as epidemic. This was 25% per cent of all endemic cholera deaths. Applying this percentage on the 31 million figure for 1817-1920, gives a figure close to 8 million.

The total number of cholera deaths for the Indian subcontinent for 1817-1920 is thus estimated to be 31+8 or 39 million.

<u>Burma</u>

There were over 230,000 reported cholera deaths in Burma between 1877-1920 (Statistical Abstracts of British India), or on average around 5,000 a year. This figure is extrapolated to around 0.4 million for the period 1817-1920, which would imply an annual average of close to 4,000 deaths a year.

China

Based on various descriptions provided by Pollitzer (1959), the one million figure is a lowerbound estimate, implying annual deaths of around 10,000 between 1817-1920.

<u>Japan</u>

According to Johnston (2019), the cholera mortality rate was 22 per 100,000 between 1877 and 1920, which when applied to its 1870 population, yields annual deaths of around 7,500 people. Using this rate for 44 years between 1877-1920, yields a figure of 0.33 million cholera deaths, and 0.78 million for 1817-1920. Cholera was noted in Japan in epidemic form

in 1832, 1858-60 and then in 1877, 1879, 1882, 1886, 1890, 1891 and 1895. Between, 0.33 and 0.78, a figure of 0.4 million is taken to be the death toll for 1817-1920, considering fewer attacks before 1877.

Egypt

The total cholera epidemic deaths for 1831, 1850, 1855, 1865, 1883, 1896 and 1902, provided by McCarthy (1976, Table 5, p. 8), aggregate to 0.56 million. Cholera was noted in other years as well. The figure for Egypt for 1817-1920 is estimated to be 0.6 million.

Rest of Africa

Cholera affected mainly northern Africa and east Africa during the various outbreaks. The fourth pandemic was the worst for Africa. In East Africa, it has been estimated that hundreds of thousands died around the years 1869-70, with Zanzibar particularly hard hit (Echenberg, p. 58). Tunisia lost around 80,000 lives in the outbreaks before 1867 (Echenberg, p. 65).

<u>Spain</u>

The figure of 0.6 million in 'four great invasions' is taken from Cooper (1986, p. 467), which in turn cites this figure from the work of E. A. Cardenas in 1971.

<u>Russia</u>

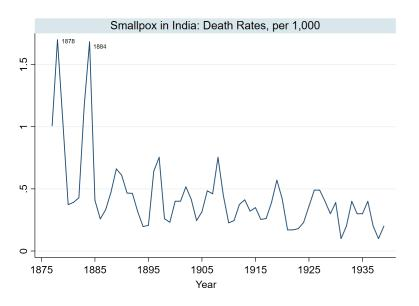
Pollitzer (1959, p. 42 and 60) provides cholera cases and deaths data for Russia for key epidemic years between 1823 and 1926. The total cases for the 1823-1920 period were 5.3 million. Where data on cases and deaths were reported, the case fatality ratio was on average half. Thus, cholera deaths for Russia for 1817-1920 are taken to be around 3 million.

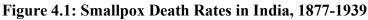
South America

The figure for Brazil for 1855-56 has been previously estimated to be 200,000 (Cooper, 1986, p. 468). The figure for the Caribbean islands has been placed at 200,000 (Kiple, 1985, p. 177). In most parts of South America, cholera lasted for only brief periods (Llopis & Halbrohr, 1991). A figure of 0.5 million is conservatively taken for cholera deaths in South America.

4. Smallpox

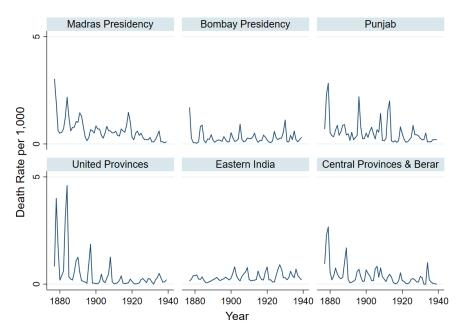
Smallpox was a deadly disease caused by the virus- *Variola Major* or *Variola Minor*- that caused a lot of suffering, especially through the blisters that developed on the body. It was one of the first diseases which invited targeted vaccination drives since the 19th century that played an important role in bringing about immunity against the disease. Figs. 4.1 and 4.2 show that smallpox related mortality was low and steadily declined in India since the 1890s. It was successfully eradicated in the late 20th century. The 'Miscellaneous' section of the bibliography lists several historical studies on smallpox in India.





Source: Statistical Abstracts of British India.

Figure 4.2: Smallpox Death Rates in India: Regions, 1877-1939



Source: Statistical Abstracts of British India. Eastern India refers to Bengal, Bihar & Orissa and Assam.

5. Plague

Plague has had a long history in India, observed in different centuries, especially in connection with the unusual mortality of rats that preceded human mortality and the *bubo* or lump that appeared on plague-stricken bodies (Simpson 1905). It struck Bombay in 1896 as part of the third plague pandemic recorded by historians over the past two millenniums, and then onwards, it took root in various parts of India, declining only after the mid-1920s (Pollitzer 1954, Klein 1988, Arnold 1993, Catanach 2001, Dyson 2018). The most likely source is attributed to ships arriving from Hong Kong, which was affected since 1894.

The transmission of plague, long a mystery, was finally decoded around 1905 when it was shown that the plague bacillus *Yersinia pestis* (discovered in 1894) was transmitted to humans from rats via the bites of rat fleas. Other transmission mechanisms have also been proposed including airborne transmission through cough droplets in the case of pneumonic plague.

Figure 5.1 and Table 5.1 shows that the biggest impact in India occurred in the first decade of the 20th century, with plague-death rates peaking at over 5 per 1,000 in 1907. It steadily declined since 1911, rising once again in the early 1920s, before steadily slipping away. By 1960s, the annual case count was less than a thousand, and barring the Surat plague scare of 1994, it stands as being virtually eradicated in India. The greater immunity of rodents to plague is seen as one of the reasons why this happened, along with better plague prevention measures. The development of antibiotics also made plague a curable disease.

Plague prevention measures evolved over time and included measures such as the following: Disinfection, Evacuation, Inoculation, Medical Relief, Public Education, Rat Proofing, Rat Extermination and Improvements in sanitation.

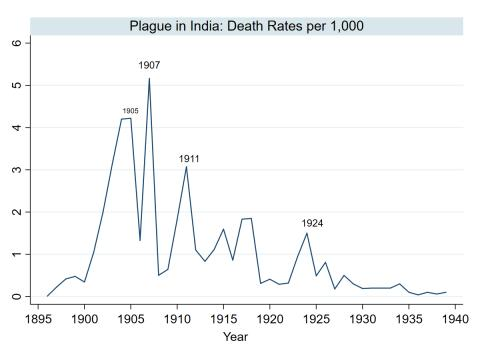


Figure 5.1: Plague Death Rates in India, 1896-1939

Source: Statistical Abstracts of British India.

As Figure 5.2 shows, between 1896 and 1900, plague was confined almost entirely in the Bombay Presidency with annual deaths usually less than 100,000. Between 1900 and 1907, it steadily rose across India, especially in Punjab and United Provinces in north India, peaking overall in 1907, with over a million deaths at the All-India level. Plague deaths rose in the Bombay Presidency till 1903, after which it started declining. Since 1907, plague deaths at the All-India level exhibited a downward trend with a brief uptick in 1911 and a few other years.

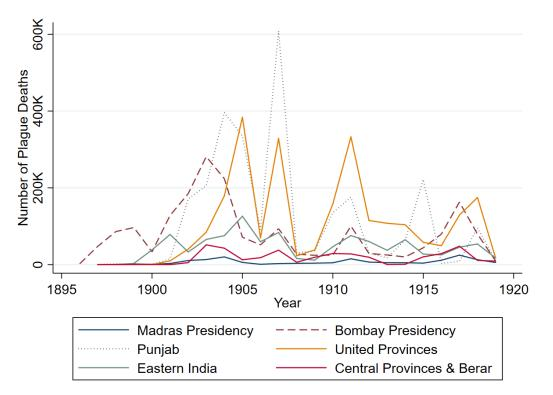


Figure 5.2: Plague Deaths in India: Regions, 1896-1919

Source: Statistical Abstracts of British India. Eastern India refers to Bengal, Bihar & Orissa and Assam. K=Thousand.

Table 5.1 displays the research of S. C. Seal, and it shows that between 1898 and 1968, plague claimed over 13 million lives in India, the actual number being much higher due to under-registration, especially in the high-outbreak years. These figures include the numbers for the major princely states as well. The number of deaths between 1896 and 1898 was less than 100,00. The Census of India in 1901 and 1911 mentioned that the actual number of plague deaths was higher by at least 35% and that the reporting system would break down during when the epidemic was raging (GoI 1955, 283-284). Using a conservative scaling factor of 1.2, assuming that registration improved over time, the 13.3 million figure in Table 5.1 would be raised to 16 million people. That is, around 16 million people died in the Indian subcontinent, between 1896 and 1968. At the peak of the plague pandemic, between 1896 and 1918, around 10.3 million people were registered to have died due to plague, or over 12 million, again using a scaling factor of 1.2.

		Total		Plague as %	Average
		population	Specific	of total	Annual %
	Total	in each	Mortality	deaths	of Total
	Deaths	period	rate/10,000	1898-1968	Deaths
1898-1908	6,032,693	329,191,600	183.3	47.47	4.32
1909-1918	4,221,529	315,592,638	133.8	33.22	2.32
1919-1928	1,762,718	328,319,580	51.9	13.4	1.34
1929-1938	422,880	361,945,872	11.7	3.33	0.33
1939-1948	268,596	396,592,490	6.8	2.11	0.21
1949-1958	590,059	328,764,907	1.8	0.46	0.55
1959-1968	942	468,364,958	0.2	0.0001	0.01
Total	13,299,417				

Table 5.1: Plague Deaths in India, 1898-1968

Source: Seal (1987), Table 1, p. 11. Pakistan excluded after 1948.

Table 5.2 shows that over 70% of plague related mortality occurred in three provinces – Punjab, Bombay Presidency and United Provinces. Mysore state was also considerably affected in terms of mortality rates. The last column, using the scaling factor of 1.2 shows that around 15 million people died due to plague between 1898 and 1932.

Table 5.2: Plague	Deaths in Indi	a (including	Burma), Jul	y 1898- June 1932
Table Size Thague	Deating in mun	(including	, Dui maj, Oui	y 10/0 June 1/02

				% of		Total Plague Deaths
		Mean	Total	All-	Mortality/1000	(Corrected
Sr.		Population	Plague	India	of mean	using scaling
No.	Province	Census	Deaths	Total	population	factor of 1.2)
1	Punjab	21,142,793	34,89,123	28.7	165.0	4,186,948
2	Bombay	19,877,756	24,60,132	20.2	123.8	2,952,158
	United					
3	Provinces	47,164,594	29,11,837	23.9	61.7	3,494,204
4	Bihar and Orissa	34,692,676	11,13,937	9.2	32.1	1,336,724
	Central					
5	Provinces	13,991,863	4,68,165	3.8	33.5	561,798
6	Hyderabad	12,855,934	4,25,302	3.5	33.0	510,362
7	Mysore	5,970,446	3,14,673	2.6	52.7	377,608
8	Rajputana	10,330,957	2,82,312	2.3	27.8	338,774
9	Madras	42,168,483	2,27,184	1.9	5.4	272,621
	Central India					
10	Agency	7,653,893	1,49,941	1.2	19.6	179,929
11	Burma	5,970,446	1,49,427	1.2	25.0	179,312
12	Other areas	38,477,465	1,09,597	0.9	2.8	131,516
13	Bengal	46,109,157	68,809	0.6	1.5	82,571
	Total	306,406,463	12,170,439	100.0		14,604,527

Source: Seal (1987), Table 3, p. 15, for the first six columns. See in-text discussion on the choice of the scaling factor to correct for under-registration.

Hirst (1953) had provided a global distribution of plague deaths, for which, the data on India relied on registered deaths. The figure of 12.5 million for India accords well with the data shown in Table 5.1, for the period 1896-1938. Using a scaling factor of 1.2, this translates to around 15 million deaths in the Indian subcontinent in this period. Accordingly, using the same distribution for other regions provided for Hirst (and providing a separate entry for Burma), the global plague mortality count for this period, 1894-1938, is likely to be upwards of 15 million.

India was the worst affected country in the plague pandemic, accounting for over 95% of the total lives lost, as seen in Table 5.3. Plague also affected China and Taiwan and Indonesia in a major way and to a lesser extent port cities across continents.

As per the World Health Organization (WHO), Madagascar continues to witness plague outbreaks in the 21st century.

Region	Hirst (1953)	With India Correction
India	12,500,000	14,800,000
Burma		200,000
China and Taiwan	250,000	250,000
Indonesia	214,000	214,000
Madagascar	32,000	32,000
Africa	120,000	120,000
North America	1,000	1,000
South America	24,000	24,000
Europe	1,000	1,000
Rest of World	10,000	10,000
Total	13,152,000	15,652,000
Deaths in India as a share of world total, %	95	96

 Table 5.3: Plague Deaths in the World, 1894-1938

Source: Hirst (1953), p. 300; See in-text discussion on the correction for the Indian number.

The regional impact of plague in India was highly uneven. In 1905, Dr. Creighton presented a map on major plague areas of India, reproduced here as Figure 5.3, which provides an essence of the distribution in its formative years. Later, plague also hit Mysore and Hyderabad to some effect.

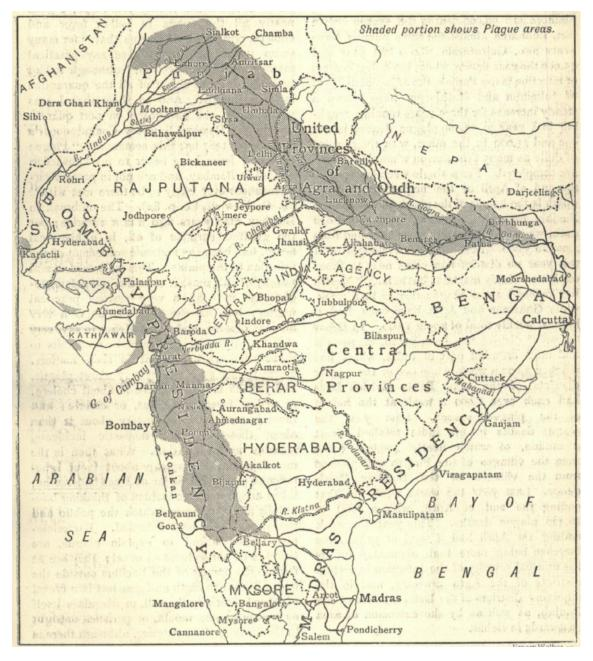


Figure 5.3: Creighton's 'Map of India showing Plague areas', 1905

Source: Creighton (1905), Fig. 1, p. 811.

As Figure 5.3, Table 5.2 and Figure 5.3 below show, plague in India primarily affected Punjab, United Provinces and the Bombay Presidency and to a lesser extent, also the princely states of Hyderabad and Mysore. One reason why South India and Eastern India may have escaped high mortality is the relative absence of the *X. cheopis* variety of rat flea that is an efficient vector of plague transmission (Seal 1987). Other arguments on regional variation include sanitation and housing patterns, in particular compact fortified villages and those houses made of mud, being more susceptible to attracting plague (Creighton 1905).

Plague in India also killed most people in rural areas, and in north India, it was observed that young adult women and men were more likely to be attacked by plague (GoI 1955, p. 284).

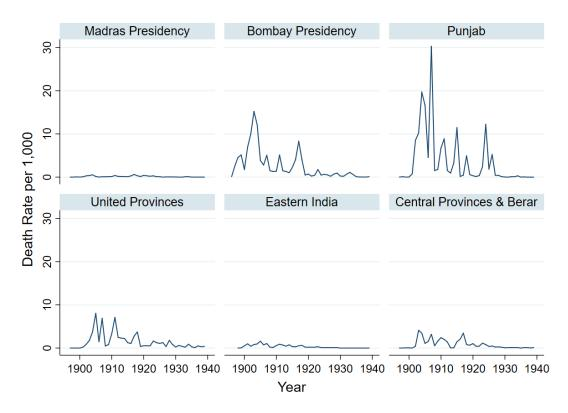


Figure 5.3: Plague Death Rates in India: Regions, 1896-1939

Source: Statistical Abstracts of British India. Eastern India refers to Bengal, Bihar & Orissa and Assam.

Yu and Christakos (2006) mapped the outbreak of plague in India between Sep 1896 to Oct 1906. The study shows that plague in India witnessed high levels of seasonality, typically peaking in the first half of the year, almost disappearing during the monsoon, only to return again later in the year. The cycles were a little different across the major regions. According to Seal (1987), the rat flea's potency as a transmission mechanism for plague would die out due to higher humidity, thus explaining the seasonality.

Figure 5.4, the seasonality map, shows plague disappearing virtually everywhere by July and peaking in the non-monsoon periods in different places at different times.

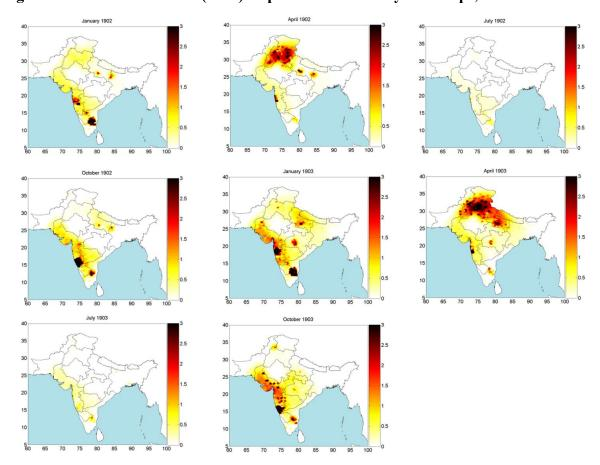


Figure 5.4: Yu & Christakos (2006)- 'Space-time mortality rate maps, 1902-1903'

Source: Yu and Christakos (2006), Fig. 2, p. 3.

6. Influenza

All death registration statistics of influenza are likely to be substantial underestimates of true mortality since the health-recording systems were overwhelmed by the pandemic (White 1919), even as the statistics may be useful to understand broad trends.

The influenza pandemic struck India in 1918 in two clear waves, first mildly appearing in May-June for a few months and then again striking fiercely from September through December, peaking in October in Bombay Presidency but in November, at the All-India level.

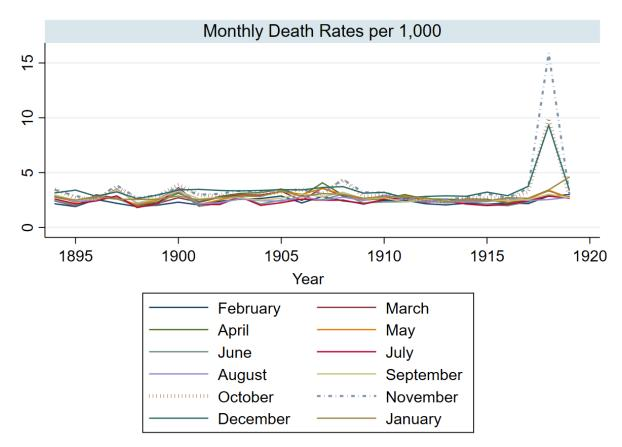
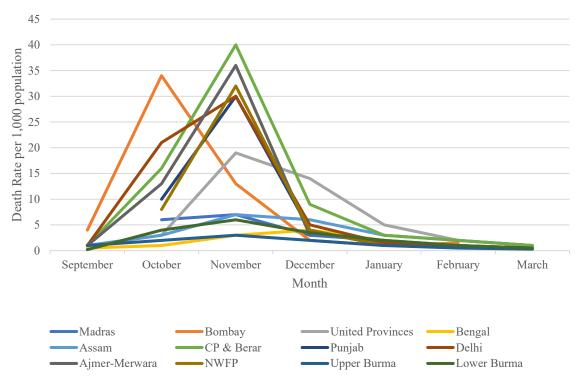


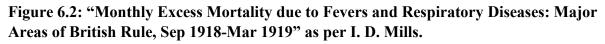
Figure 6.1: Monthly Death Rates in India, 1894-1919

Source: Statistical Abstracts of British India.

As Figure 6.2 shows, regional registered mortality rates varied substantially across India, with highest severity in West, Central and North India and low rates in East and South India. Influenza was mostly registered under the 'Fevers' section in the cause of deaths.

Weekly death rate data at regional levels was mapped and analysed by Reyes et. al. (2018), which also shows the evolution of pandemic mortality across the Indian subcontinent.





Source: Mills (1986), p. 8-9.

Mills (1986) had used regional epidemic data of prisons to show that while infection rates were broadly uniform, it was the case-mortality rates of influenza that were substantially different across the country. He argued that the diurnal temperature range was positively associated with influenza pandemic mortality in India. However, in a cross-country study, Murray et. al. (2006) found no correlation between latitude (as a potential proxy for temperature) and influenza mortality, and a strong correlation between per capita income and influenza mortality.

Table 6.1 presents provincial statistics on selected indicators and estimates of excess mortality attributed to influenza by Mills (1986) and Murray et. al. (2006). Both their estimates are similar in magnitude and variation. However, since registered death data was not systematically collected for princely states, most studies so far have tended to ignore those regions. As the table shows, the annual population growth rates between 1911 and 1921 were acutely negative for the large princely states of Hyderabad and Rajputana in central and western India respectively. This suggests that these regions may have suffered even more than the Central Provinces, which registered the highest mortality rate.

In the small sample of provinces, annual population growth rates for 1911-1921 display a negative correlation with excess mortality due to influenza with a correlation coefficient of about -0.5. Population growth rates in that decade were strongly negatively correlated with rainfall JJAS (June-July-August-September) Z-scores (standard normal distribution) for the year 1918, with a coefficient of -0.7 and with rice-price inflation in 1917-18 at -0.6.

Rainfall scores were negatively correlated with excess mortality measures (with or without Burma) at about -0.4 to -0.5. A separate study had indicated the inverse relationship between the level of rainfall and disease burden of influenza in India in 1918 (Reyes et. al. 2018).

Rice price inflation for 1917-18 exhibited the strongest correlation with the excess mortality measures (at -0.8) and annual population growth rates (at -0.6), with or without Burma.

These correlations tentatively suggest that while the rainfall shock of 1918 (third worst drought year on record after 1877 and 1899, See Figure 7.1) did matter, food price inflation (as proxied here by rice prices) also could have mattered for influenza mortality. That food prices were a major concern that year, leading to riots is borne out by one research study (Arnold 1979). And while the rainfall shock did contribute to the sudden upsurge in rice prices, it was not necessarily uniform as grain markets stumbled that year due to war-induced changes in transportation lines.

Since many parts of North India consumes more wheat than rice in daily diets, it should be pointed out that wheat price inflation was even more severe than rice price inflation, jumping from around 4% in 1917 to 31% in 1918 (Statistical Abstracts of British India). Rice price inflation at an All-India level, jumped up from near-zero in the years preceding 1918 to 13% in 1918, with wide variations as shown in Table 6.1.

A possible relationship between food prices and mortality has been noted before in the context of the Madras Presidency in south India for the early twentieth century (Gopinath 2010, p. 94) and is explored in further detail in a later section.

Literacy rates were more negatively correlated with excess mortality measures (at about -0.5 to -0.6) than urbanization, suggesting a potential role for developmental variables in the cross-regional variation of influenza mortality, as suggested in a cross-country study (Murray et. al. 2006) and as we document further in the a later section using district level data.

Finally, the spike in deaths in October and November in all-cause mortality did witness a minor increase in cholera (often a sign of famines in India), but was mostly registered in the catch-all category called 'fevers'. As Figure 6.1 shows, the last time such a spike took place in October and November, though of considerably lower magnitude, was in 1908, a year widely known for the malaria epidemic in North India. Afkhami (2003) has pointed out a possible link between chronic malarial sites, anaemia and high influenza mortality in Iran, and that death rates among Indians stationed in British troops there was very large in 1918. A similar possibility for India cannot be ruled out.

Humidity or dryness has been considered as a possible factor for the *transmission* of influenza, but evidence of effects on mortality is limited.

Table 6.1: Selected Regional Statistics, 1911-1921

			Annual Population Growth	Mills (1986),	Mills (1986) Influenza	Murray et. al. (2006) Influenza	Annual Rice Price	June- Sep Rainfall		
	Population, 1911	Population, 1921	Rate, 1911-21, %	Influenza Excess Mortality	Excess Mortality, %	Excess Mortality, %	Growth, 1917-18 %	Z Score, 1918	Literacy, 1911, %	Urbanization, 1911, %
India	315,156,396	318,942,480	0.12			4.39	12.77	-1.2	5.9	9.4
Madras	41,405,404	42,318,985	0.22	630,370	1.90	2.59	16.71	-2	13.8	11.8
Bombay	19,672,642	19,348,219	-0.17	1,062,852	5.55	6.18	28.46	-2.9	12.1	19.0
Punjab and Delhi	19,974,956	21,173,212	0.58	889,900	4.50	4.57	25.68	-1.4	6.5	11.1
United Provinces	47,182,044	45,375,787	-0.39	2,211,737	4.50	7.09	21.27	-2	6.1	10.2
Bengal	45,483,077	46,695,536	0.26	540,195	1.20	2.33	-12.29	0.2	14.0	6.5
Central Province & Berar	13,916,308	13,912,760	0.00	941,076	7.20	7.82	25.48	-1.3	6.8	8.5
Bihar and Orissa	34,490,084	34,002,189	-0.14	743,995	3.40	3.60	7.34	0.2	8.0	3.7
Assam	6,713,635	7,606,230	1.26	158,087	2.30		-17.08	2.4	8.8	2.0
Coorg	174,976	163,838	-0.66	123		3.44		-2.4	15.7	5.7
Mysore	5,806,193	5,978,892	0.29					-2.4	11.2	11.3
Ajmer Merwara	501,395	495,271	-0.12	26,572	5.30			-2.2	12.4	28.0
North West Frontier Pr.	2,196,933	2,251,340	0.24	90672	4.50				5.7	13.3
Hyderabad	13,374,676	12,471,770	-0.70					-1.7	5.1	9.7
Rajputana	10,530,432	9,844,384	-0.67					-2.2	5.9	12.8
Kashmir	3,158,126	3,320,518	0.50						3.8	9.5
Burma Source: Mills (1986) N	12,115,217	13,212,192	0.87	141,868	1.50	2.12	0.47		37.6	9.3

Source: Mills (1986), Murray et. al. (2006), Census of India-1911, Statistical Abstracts of British India.

Estimating Influenza Pandemic Mortality in India

Table 6.2 shows different estimates of pandemic influenza mortality in India, broadly ranging from 10 million to 20 million. Research methods using death registration statistics lead to lower counts and those using intercensal growth methods obtain higher counts. Because the registration system was overwhelmed in 1918, it is likely that the intercensal method is more robust to estimate absolute magnitudes.

Table 6.3 shows that the global death count also varies substantially from around 17 million to fifty million, with one study even placing an upper estimate of 100 million. India is the country with the highest mortality, across methods.

Source	Influenza Mortality Estimate	Method	Issues
White (1919)	5 Million in British India districts	Death registration until Nov 30, 1918	Under-registration of deaths
Marten (1923)	8.5 million in British India districts	Excess mortality for 1918- 19	Assumptions of reference year mortality and under-registration of deaths
Marten (1923)	subcontinent arowth rates		Assumptions of pre-1918 and post-1918 population growth rates
Davis (1951)	18.5 million in the Indian subcontinent	Excess mortality method with average of 1914-17 and 1920-24 as reference years, along with registration correction factor	Assumptions of reference year mortality and correction factor
Davis (1951)	22.6 million in the Indian subcontinent	Intercensal population growth rates, 1901-1931	Assumptions of pre-1918 and post-1918 population growth rates
Mills (1986)	10 million in the Indian subcontinent	Excess mortality for 1918- 19 over 1913-17 average	Assumptions of reference year mortality and under-registration of deaths
Mills (1986)	17 million in the Indian subcontinent	Applying under-registration correction factor of 1.7 to excess mortality estimates	Assumptions of correction factor
Mills (1986)	18.5 million in the Indian subcontinent	Intercensal growth rates	Assumptions of pre-1918 and post-1918 population growth rates
Hill (2011)	13.3 million in British India districts	Excess mortality method	Leaves out native states

Table 6.2: Influenza Mortality Estimates in India, 1918-19

Hill (2011)	17.8 million in the Indian subcontinent	Intercensal growth rates	Assumption of pre-1918 population growth rate
Chandra, Kuljanin and Wray (2012)	13.8 million in British India districts	Panel estimation using Census district level data from 1891 to 1941	Leaves out native states
Barro, Ursua and Cox (2020)	16.7 million in Indian subcontinent in 1918-20	Excess mortality method	Under-registration of deaths

Table 6.3: Global Influenza 1918-20 Mortality Estimates

Source	Influenza Mortality Estimate	Method	Issues
Jordan (1927)	Over 21.5 million	Aggregation of country estimates	Validity of country estimates
Patterson and Pyle (1991)	24.7-39.3 million	Aggregation of country estimates based on large number of studies	Validity of country estimates
Johnson and Mueller (2002)	32-42 million	Aggregation of country estimates based on large number of studies	Validity of country estimates
Johnson and Mueller (2002)	50-100 million	Correction of reported 32- 42 million estimate on account of under- registration and under- coverage of countries	Assumptions to arrive at correction factor
Murray et. al. (2006)	62 million in 2004	Using 1918-19 excess mortality data, per capita incomes in prediction model	No estimate for 1918-19 itself
Spreeuwenberg, Kroneman and Paget (2018)	17.5 million	Excess mortality method: 13 countries in Human Mortality Database plus British India	Under-registration of deaths and narrow sample with only one non-European country
Barro, Ursua and Cox (2020)	39 million	Excess mortality method, 43 countries, Projections for world, 1918-20	Under-registration of deaths

For India, Chandra, Kuljanin and Wray (2012), henceforth CKW, use a random coefficients panel model to estimate influenza mortality of 15.51 million, when using data from 1901-1941 and 13.88 million, when using data from 1891-1941. The key idea of this method is to estimate a pre-1918 and post-1918 population growth rate using data on a large number of regions for as many Census years as possible.

CKW study 199 districts directly ruled by the British in India, that covered around 75% of the population enumerated by the Census of India in 1901. One limitation of this study is that it excludes the princely states of India, some of which as reported in Table 6.1 were likely to be affected severely by influenza.

If one were to extrapolate CKW's figures for all of India, inclusive of the princely states, the numbers corresponding to 13.88-15.51 million would by 18.46-20.63 million, using a scaling factor of 1.33 (i.e. inverse of 75%).

It is, however, possible to increase coverage of the princely states and replicate the CKW estimation exercise for 1901-1941, as done below.

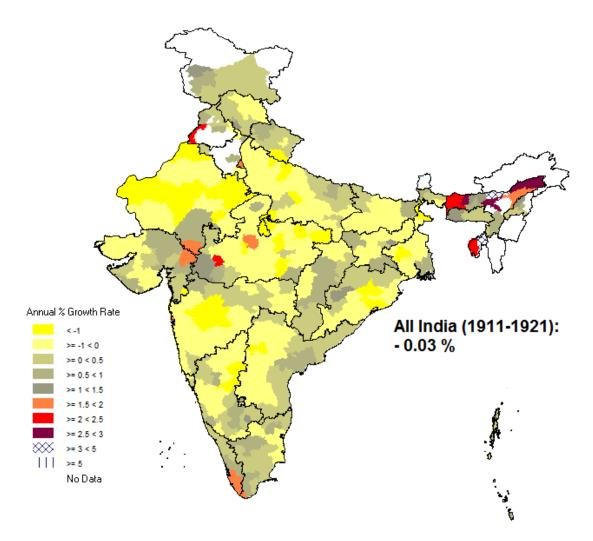
First, we take data for Indian districts prepared by the Census of 2001 administration from the District Census Handbooks for districts of India in 2001 that provide back-casted data for each decennial Census year from 1901. This covers the directly ruled and indirectly ruled regions of the past and all the territory of post-1947 India, including Goa (earlier Portuguese ruled) and Pondicherry (earlier French ruled). Data is available for 1901-1941 for 527 of the 593 districts in the jurisdiction boundaries of 2001, representing over 97% of the population. In addition, we use the same districts used by CKW for the region corresponding to East Pakistan (now Bangladesh) and West Pakistan (now Pakistan). Thus, our district sample increases from 199 used by CKW to 566 and increases coverage from 75% to 96% of the population enumerated by the Census of India in 1901.

Figure 6.3 shows the annual population growth rates from 1911-1921 at the district level in the jurisdiction boundaries of 2001 for India. Data for the states of Haryana and Punjab are missing since many of these district boundaries have changed substantially, making back-casting of data difficult. The north-eastern region also shows missing data where local data was not collected and in general high growth rates due to high migration in that decade.

Table 6.4 shows the results of the regression exercise. When we run the model on districts in 2001 boundaries closely corresponding to erstwhile districts directly ruled by the British (the CKW sample), we get broadly similar estimates for the annual population growth rates after 1918, but a slightly higher annual population growth rate prior to 1918, and correspondingly a higher estimate for influenza mortality of roughly 17.5 million, corresponding to the sample population of around 75% coverage, similar to CKW.

However, when we run the full model, which covers 96% of the population of the Indian subcontinent, our post-1918 population growth rate estimates continue to be broadly the same as CKW, but we obtain a substantially higher post-1918 annual population growth rate of 0.84%. Consequently, we get a much higher estimate of influenza mortality at 30 million due to newer model parameters, corresponding to virtually the entire Indian subcontinent. The scaling factor from British Indian districts to almost-all-India districts is no longer 1.33 but 1.7 (i.e. 30/17.5), suggesting that princely or native districts were more affected by influenza than British districts.

Figure 6.3: Annual Population Growth Rate at the District Level, %, 1911-1921 (Jurisdiction boundaries of 2001)



Source: District Census Handbooks India, 2001.

	C	KW	Fuller Unrestricted Model: British	Sample
	Unrestricted Model	Restricted (Davis) Model	Indian Districts only	Unrestricted Model
Coefficient Estimate				
Intercept	13.71***	13.68***	12.87***	12.71***
	(0.04)	(0.04)	(.05)	(0.04)
Time Trend	0.0050***	0.0106***	0.0067***	0.0084***
	(0.0007)	(0.0003)	(.0007)	(0.0006)
Flu dummy variable (Post-1918=1)	-0.19***	12***	-0.16***	-0.16***
	(0.01)	(0.01)	(.01)	(0.01)
Time Trend*Flu dummy variable	0.0070***		0.0050***	0.0039***
	(0.0007)		(.0008)	(0.0007)
Number of Observations	995	995	1940	2835
<u>Estimates of Key</u> Demographic Phenomenon				
Influenza Population loss (millions)	15.51	25.56	17.5	30.0
Annual Population Growth Rate to 1918, %	0.50	1.06	0.67	0.84
Annual Population Growth Rate after 1918, %	1.20	1.06	1.17	1.23

Table 6.4: Model estimates of Influenza Mortality in India

Table 6.4 shows the replication exercise of the CKW model with new estimates in comparison to estimates mentioned by CKW. The dependent variable is log of population of district in a particular year.

Compared to the 18-21 million estimate of CKW projected for all of India based on a simple extrapolation, the influenza mortality for the Indian subcontinent is potentially higher and possibly in the range of 20-30 million.

It is also useful to compare these results with those obtained by Hill (2011). First, by the scaling method of 1.7 for princely state coverage, Hill's own estimate of 13.3 million in British India districts by the excess mortality (correcting for under-registration) method, goes up to 22.61 million. Further, Hill's study did show the difference in mortality estimates for princely states and British-ruled districts using a simple intercensal method and the scaling factor there also turned out to be 1.7. That is both Hill (2011) and our study show that princely states were much more affected than British-ruled districts and that the scaling factor

has to be above 1.33 that corresponds to a similar population based extrapolation to arrive at an estimate for the entire Indian subcontinent.

Hill (2011), using age-data analysis, also pointed out to an important finding that a large part of the loss attributed to influenza in the intercensal growth method could be due to lower fertility (in the years after influenza) rather than influenza mortality itself. Taking this into account, we consider the 30 million figure arrived in Table 6.4 as an upper-estimate and **the true figure to be upward of** *20 million* **for the Indian subcontinent comprising of present day India, Pakistan and Bangladesh.** This is also in line with CKW and Hill (2011) estimates for the Indian subcontinent using a scaling factor of 1.7 on their estimates for British Indian districts. And hence, similar to what Davis (1951) had originally posited. This figure represents about 6.4% of the population in India, projected for early 1918 (313 million).

The difference between these estimates and those on the lower side by Hill (2006) or Spreeuwenberg, Kroneman and Paget (2018) (which posit *global* influenza mortality to be under 20 million) fundamentally relate with how much one can trust death registration statistics in an exceptionally high-mortality year like 1918 in India to make claims on absolute magnitudes. Judging by the studies on pandemic influenza in India, it seems quite plausible that millions of deaths went unreported (Ramanna 2003, Hardiman 2012, Arnold 2019).

Given the extreme drought conditions of 1918 and surge in foodgrain prices, it is also quite likely that a large part of the unusually high mortality in India compared to other countries, was because of the interaction of influenza with prevailing adverse conditions that could have greatly reduced immunity (Katona and Katona 2008; Stanke et. al. 2013; Reyes et. al. 2018) or with malaria and anaemia as hypothesised for Iran (Afkhami 2003).

Correlates of Influenza Mortality in India

A preliminary exploration on the correlates of influenza mortality is presented in Table 6.5 based on the analysis of district level data in the jurisdiction boundaries of 2001. The dependent variable is annual population growth rate, %, 1911-1921 and it is assumed that those districts badly affected by influenza mortality, would tend to show lower growth rates in this decade.

As independent variables, we take the following variables:

- Annual population growth rate, %, 1901-1911, to control for prior growth rates.
- Rainfall shock score defined the following,

Rainfall shock score= Std. Normal Score of June-Sep rainfall in 1918* % of annual rainfall received in June-Sep

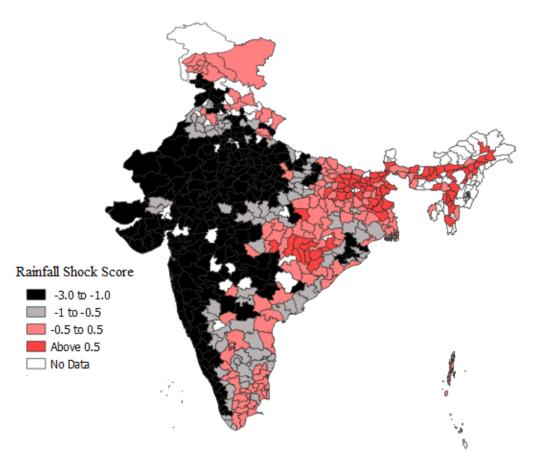
For instance, the z-score for Agra was -1.82 and it receives 88.7% of its annual rainfall in the monsoon season of June-Sep, so the variable takes the value 0.887*-0.182=-1.52.

The variable is mapped out in Figure 6.4. It is expected that the coefficient on this variable will be positive such that a negative score (intense drought) will lead to lower population growth rate in the decade due to higher influenza mortality.

Rainfall data is taken from India Meteorological Department publication on monthly district rainfall for 1901-2010.

- Crude Literacy Rate for the year 1961, as per the Census. We assume the inter-district variation was similar in 1911. Cross-district variation in developmental variables such as urbanization have been shown to be persistent at the state/province level across the twentieth century (Tumbe 2016). We assume that the coefficient on this variable will be positive such that better educated/developed regions had lower influenza mortality and higher population growth rates between 1911 and 1921, similar to the cross-country relationship observed by Murray et. al (2006)
- Log of Population Density in 1911
- % of Scheduled Castes in India in 2001. We assume the cross-district variation would have been broadly similar in 1918.
- % of Scheduled Tribes in India in 2001. We assume the cross-district variation would have been broadly similar in 1918.
- Dummy variables if the district lies on the coast and whether it had a railway track in 1911.

Figure 6.4: Rainfall Shock, Jun-Sep 1918 [Boundaries of 2001]



Source: MET rainfall data. See text for definition of rainfall shock score.

Table 6.5 shows the results of the Ordinary Least Squares Regression. After controlling for prior growth rates, rainfall shock and literacy rates are both strongly significant at the 1% level.

Districts which experienced serious monsoon droughts in 1918 and were dependent on the monsoon for most of its water requirements (negative rainfall shock scores), saw significantly lower population growth rates in 1911-21.

Districts with 10% higher percentage points in literacy had annual growth rates higher by 0.3% points, outlining the significant of developmental variables. It is quite likely that those regions were better able to withstand influenza due to a more informed population and better health infrastructure.

Districts with greater share of Scheduled Castes saw substantial declines in population growth rates, suggesting that Scheduled Castes were badly affected by influenza mortality in this period. However, since the data on Scheduled Castes is taken for 2001, there are likely to be confounding factors in this interpretation.

Collectively, these results strongly show that influenza mortality in India was likely to be conditioned by socio-economic variables and the water scarcity of many regions in 1918. While Reyes et. al (2018) had documented the significance of the *level* of the rainfall, we are able to show that it was the intense departure from normal rainfall between June and September that was the likely cause of deep distress before the second wave of lethal influenza in Sep-Dec. We also find population density not to be a significant variable because many of the districts in erstwhile Rajputana and Hyderabad state, that is a part of our sample and not Reyes et. al. (2018), were badly hit by influenza, but had low population densities.

Dep Variable: Annual Population Growth Rate, %, 1911-21	Coefficient	Robust Std. Errors	
Rainfall Shock Score, 1918	0.218 ***	0.05	
Crude Literacy Rate, %, (1961)	0.030 ***	0.00	
Annual Population Growth Rate, %, 1901-11	0.109 **	0.04	
Log of Population Density, 1911	0.029	0.06	
% Scheduled Castes (2001)	-0.023 ***	0.01	
% Scheduled Tribes (2001)	-0.001	0.00	
Dummy variable, Railways in district==1	-0.095	0.11	
Dummy variable, Coastal district==1	-0.058	0.10	
Constant	-0.265	0.31	
Number of Observations= 470			
R. Sq. = 0.26			

Table 6.5: OLS Regression

***Significant at the 1% level, **Significant at the 5% level.

Economic Situation of 1918

The drought and influenza pandemic in India in 1918 also had a substantial fallout on economic activities in that year. As Figure 6.5 shows, 1918 was the worst year in recorded economic history in India since 1900 with negative real GDP growth rate of 10 per cent and inflation surging to 30%, suggesting a massive supply-side shock to the economy.

In 1919, however, the economy bounced back as agriculture, the mainstay of the economy resumed cultivation of lands that had remained fallow the earlier year.

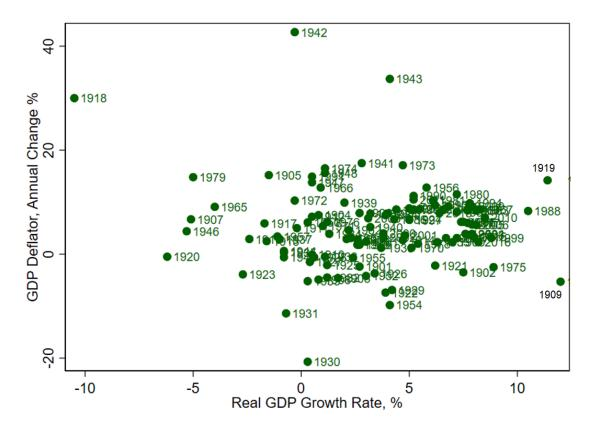


Figure 6.5: Economic Growth and Inflation in India, 1900-2018

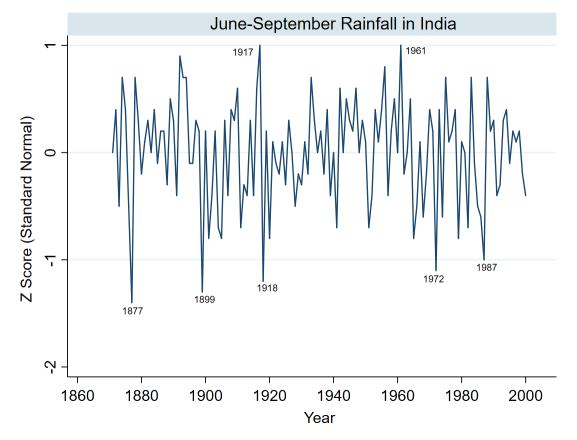
Source: Sivasubramonian (2000); CSO India. 1900-1946 GDP series uses 1938-39 as base year, 1947-1999 GDP series uses 1948-49 as base year and 2000-2017 series uses 2011-12 as base year. Growth rate for 2017 refers to 2017-18.

7. Rainfall and Rice Prices in India

India's monsoon dependent economy has historically experienced famines when rains were deficient, thereby stressing its food production system. The southwest monsoon from June to September brings most of the rainwater to the Indian subcontinent. Famines have been noted in Indian history since ancient times, caused primarily due to droughts of the southwest monsoon.

Systematic collection of rainfall statistics began only in the late 19th century and as Figure 7.1 shows, the rainfall shocks of 1877, 1899 and 1918 were severe, and remain unsurpassed till 2000. While 1877 and 1899 were closely associated with famines and high death rates in the year of the drought and the subsequent year, in 1918, the influenza, as we have seen, led to mass mortality, acting on under-fed bodies.

In contrast, high-rainfall years are few, and 1917 and 1961 stand out as years with excess rainfall.





Source: Parthasarathy, Munot and Kothawale (1995) and updates. Computed All-India Z-scores are Area-Weighted Z-Scores for 29 different regions of India.

Rainfall deficiency could raise food prices if the crops failed, and as Fig. 7.2 shows, this clearly happened around the famines in the 1860s, 1870s, 1890s and 1918.

Fig. 7.2 shows a steady rise in rice prices in the 1880s and 1890s, then again leading up to 1908 and then during World War I and 1918. From the late 1920s, there was a huge

correction, especially due to the Great Depression, such that prices in the 1930s were the same as in the 1890s.

Annual rice price inflation rates tended to track together across regions, as shown in Fig. 7.3, with 1918 and 1919 recording particularly high inflation, and as observed earlier, high influenza related deaths.

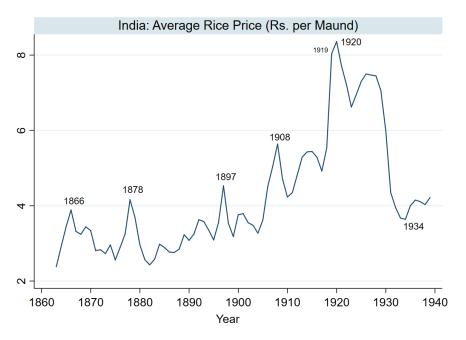
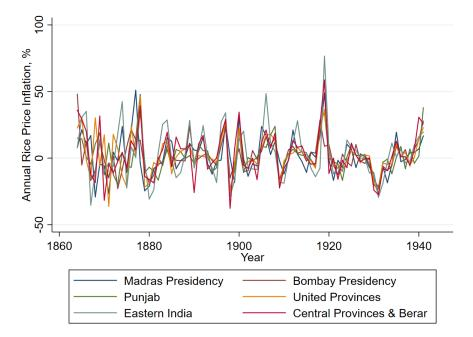


Figure 7.2: Rice Prices in India, 1863-1939

Source: Statistical Abstracts of British India. One Maund = 82.286 Lbs. Average annual retail prices of centres across British India.

Figure 7.2: Annual Rice Price Inflation, %, 1864-1939



Source: Statistical Abstracts of British India. One Maund = 82.286 Lbs. Average annual retail prices of centres across British India.

8. Major Demographic Disasters in the Indian Subcontinent

In the past, severe droughts would translate into famines, especially in the late 19th century, which witnessed several episodes of El Nino driven volatility. GoI (1953, pp. 265-270) provides a list of famines and scarcities in the India between 1770 and 1947. In addition, there have been pandemics which have claimed a large number of lives. Wars do not appear to have matched the high levels of mortality seen in major famines and pandemics, in the Indian subcontinent. Estimates for the 1857 uprising range from the hundreds of thousands to a few millions. A list of major demographic disasters is presented below.

			Geographical	
Disaster	Years	Deaths	Coverage	Source
Influenza Pandemic	1918-19	20 Million+	Most parts of the Indian subcontinent; lesser in the east and the south	See earlier working; Other estimates listed in Table 6.2 suggest 10-20 million
Plague Pandemic	1896-1918	12 Million+	Concentrated in Punjab, United Provinces and Bombay Presidency	See Table 5.1 and scaling factor of 1.2; For 1896- 1968: 16m; For 1896-1908: 7m+
Famine	1769-1770	5-10 Million*	Concentrated in Bengal	Roy (2012, p. 30)
Famine	1876-1878	5-8 Million	Concentrated in South India	Maharatna (1996, p. 15): 8.2m, Seavoy (1986, p. 242): 6.1m; GoI (1955, p. 273): 5.25m
Famine	1899-1900	3-4 Million	Large parts of the Indian Subcontinent	Seavoy (1986): 3.3m, Maharatna (1986): 3m- 4.4m, GoI (1955, p. 274): 4m
Famine	1896-1897	2-5 Million	Large parts of the Indian Subcontinent	Seavoy (1986): 5.2m, Maharatna (1986): 2.6m- 4.1m, GoI (1955, p. 274): 1m
Partition of India	1947-48	3.4 Million 'Missing Persons'	Concentrated in Punjab and Bengal	Khwaja, Mian and Bharadwaj (2008)
Famine	1943-44	2-3 Million	Concentrated in Bengal	See Dyson (2018, p. 186) for a range of estimates

Table 8.1: Major Demographic Disasters in the Recorded History of the Indian Subcontinent

Notes: m=Million, *Estimates are probably on the higher side. The famine of 1782-1784 is said to have been as large as the famine in 1769-70 (Dyson 2018, p. 79-81).

9. Deaths due to Pandemics, 1817-1920

The period 1817-1920 witnessed the pandemics of cholera, plague and influenza that, as Table 9.1 shows, claimed over 70 million lives worldwide. Around 40 million, or more than half the global total, died in the Indian subcontinent.

For cholera, India comprised around 40% of global pandemic deaths, though as observed earlier, this figure rises to around 80% if India's cholera-endemic deaths are also counted. For plague, virtually all the deaths occurred in India. For influenza, India's share of the global death toll was around half.

Pandemics	Period	World	India
Cholera	1817-1920	19	8
Plague	1894-1920	13	12
Influenza	1918-1920	40	20
Total		72	40

Table 9.1: Deaths due to Pandemics, 1817-1920, Millions

Notes: India refers to the Indian subcontinent. For Cholera, see Table 3.5. Cholera for India only refers to Epidemic deaths. For Plague, see Table 5.3 for 1894-1938 data which has been adjusted for 1894-1920 period. World influenza toll from Barro, Ursua and Cox (2020) and for India, see Table 8.1.

Table 9.2 enables a comparison of deaths due to pandemics with deaths due to conflict. Between 1817 and 1920, while around 70 million people died globally in pandemics, the number attributed to conflicts is nearly half, at 35 million. The 70 million deaths due to pandemics between 1817 and 1920 is also greater than the estimate of around 60 million deaths attributed to the two World Wars of the 20th century.

The estimates for World War I suggest around 10 million battle casualties and lesser than 20 million in total casualties, which is lesser than India's loss of around 20 million due to the 1918-20 influenza pandemic.

These comparisons make it clear that the 'age of pandemics' between 1817 and 1920 due to cholera, plague and influenza and their disproportionate impact on India constitute an important demographic epoch in history.

Between 1920 and 2019, deaths due to pandemics can be placed at a figure under 40 million, with over 30 million attributed to HIV-AIDS. The global population in this period rose from under 2 billion to over 7 billion. Pandemic deaths between 1920 and 2019 thus represented only 1-2% of the global population in this period. In contrast, during the 'age of pandemics' between 1817 and 1920, this figure was over 5%, quite possibly the highest in any century of recorded history barring perhaps the 6th century (Justinian plague pandemic) and the 14th century (Black Death plague pandemic).

Time	No. of	No. of Events with Estimates on	% Events with	Military Fatalities	Total Fatalities	Major
Period	Events	Fatalities	Estimates	(Millions)	(Millions)	Events
						Thirty Years
						War, 1618-48
						(8m),
						Napoleonic
						Wars, 1803-
1400-1816	2,185	558	26	7	33	15 (4m)
						World War I
						(20m),
						China's
						Taiping
						Rebellion,
1817-1920	938	394	42	20	35	1850-65 (2m)
						Chinese Civil
						War, 1926-35
1921-1936	109	40	37	1	4	(1m)
						World War II
						(42m),
						Genocide of
1937-1945	52	20	38	22	52	Jews (6m)
						China 1950-
1946-2000	424	204	48	10	25	51 (2m)
						Wantel Wass
Total	2 700	1 216	33	60	149	World War I
Total	3,708	1,216		00	149	& II (62m)

Notes: m=Millions.

Source: Based on the Conflict Catalog 18 vars.xls, developed by Dr. Peter Brucke.

URL: https://brecke.inta.gatech.edu/research/conflict/, accessed on Nov 30, 2020.

All major conflicts were provided with mortality estimates in this database, such that the absence of estimates for many events, is unlikely to significantly skew the periodic aggregates.

10. Selected Bibliography on Pandemics and Historical Mortality in India

This section presents a list of over 250 studies related with pandemics, cholera, plague, influenza and few other diseases, mostly related with India, for the period 1817-1920. It is complementary to the bibliography presented in the Notes section of the book, *The Age of Pandemics*.

The bibliography is presented in five sections:

- a) General References
- b) Cholera
- c) Plague
- d) Influenza
- e) Miscellaneous

a) General References

Biswamoy Pati and Mark Harrison (Eds.), *Health, Medicine and Empire: Perspectives on Colonial India* (Orient Longman, 2001).

Biswamoy Pati and Mark Harrison (Eds.), *The Social History of Health and Medicine in Colonial India* (Routledge, 2009).

Biswamoy Pati and Mark Harrison (eds.) *Society, Medicine and Politics in Colonial India* (Routledge, 2018).

Census of India 1951, Vol. 1, Part 1-B, Appendix IV 'Famine and Pestilence', Government of India, 1955, provides extracts from previous Census reports on famines and various epidemics.

Chinmay Tumbe, *The Age of Pandemics, 1817-1920: How they shaped India and the World* (Harper Collins, 2020).

David Arnold, *Colonizing the Body: State Medicine and Epidemic Disease in Nineteenth-Century India*, (University of California Press, 1993).

Evan Stark, 'The Epidemic as a Social Event,' *International Journal of Health Services*, 7 (4) (1977), 681-705.

Frank G. Clemow, The Geography of Disease (Cambridge University Press, 1903).

George D. Sussman, 'Was the Black Death in India and China?', *Bulletin of the History of Medicine*, 85 (3) (2011), 319-355.

Ira Klein, 'Death in India, 1871-1921', Journal of Asian Studies, 32 (4) (1973), 639-659.

Ira Klein, 'Population Growth and Mortality in British India, Part 1: The Climacteric of Death', *Indian Economic and Social History Review*, 26 (4) (1989), 387-403.

Ira Klein, 'Population Growth and Mortality in British India, Part 2: The Demographic Revolution', *Indian Economic and Social History Review*, 27 (1) (1990), 33-63.

Joshua Lederberg, 'Pandemic as a Natural Evolutionary Phenomenon', *Social Research*, 55 (3) (1988), 343-359.

Kenneth F. Kiple (Ed.). *The Cambridge World History of Human Disease*, (Cambridge University Press, 1993).

Kingsley Davis, The Population of India and Pakistan (Princeton University Press, 1951).

Kohei Wakimura, 'Famines, Epidemics and Mortality in Northern India, 1870-1921', in P. Robb, K. Sugihara and H. Yanagisawa (eds.), *Local Agrarian Societies in Colonial India: Japanese Perspectives*, 1996, Surrey, 287-288.

Kohei Wakumura, *Kikin, Ekibyo, Shokuminchi Touchi* [Famines, Epidemics and Colonial Rule: Development and Diseases in British India], Nagoya, 2002.

Leela Visaria and Pravin Visaria, 'Population (1757-1947)', in *The Cambridge Economic History of India, Vol. 2.* edited by Dharma Kumar (Cambridge University Press, 1983), 463-532.

Mark Harrison, 'Pandemics', *Routledge History of Disease*, ed. Mark Jackson (Routledge, 2017), 129-146.

Mark Harrison, *Contagion: How Commerce Has Spread Disease* (Yale University Press, 2012).

Michelle McAlpin, 'Famines, Epidemics and Population Growth: The Case of India', *Journal* of Interdisciplinary History, 14 (2) (1983), 351-366.

O. P. Jaggi, *Medicine in India: Modern Period*, Volume IX Part 1 of the History of Science, Philosophy and Culture in Indian Civilization Series (Oxford University Press, 2000).

P N Mari Bhat, 'Mortality and Fertility in India, 1881-1961: A Reassessment', in Tim Dyson (ed), *India's Historical Demography: Studies in Famine Diseases and Society*, 1989 (Curzon Press, London).

Sandhya Polu, *Infectious Disease in India, 1892-1940: Policy Making and the Perception of Risk* (Palgrave Macmillan, 2012).

Sonia Shah, *Pandemic: Tracking Contagions, from Cholera to Ebola and Beyond* (Picador, 2017).

Sumit Guha, 'Mortality decline in early twentieth century India: A preliminary enquiry', *Indian Economic and Social History Review*, 28 (4) (1991), 371-391.

Sumit Guha, *Health and Population in South Asia: From Earliest Times to the Present* (Permanent Black, 2001).

Tim Dyson (Ed.). *India's Historical Demography: Studies in Famine, Disease and Society* (Curzon Press, 1989).

Tim Dyson, A Population History of India: From the First Modern People to the Present Day (Oxford University Press, 2018).

William McNeill, Plagues and Peoples (Anchor Books, 1976).

Special Issue in the *Economic & Political Weekly*, 2008, Vol. 43, No. 12-13, on 'Epidemics in South Asian History'.

b) Cholera

Amir A Afkhami, *A Modern Contagion: Imperialism and Public Health in Iran's Age of Cholera* (Johns Hopkins University Press, 2019).

Amna Khalid, 'Of Cholera, Colonialism and Pilgrimage Sites: Rethinking Popular Responses to State Sanitation, c. 1867-1900', in Biswamoy Pati and Mark Harrison (eds.) *Society, Medicine and Politics in Colonial India* (Routledge, 2018).

Awadhendra Sharan, 'From Source to Sink: 'Official' and 'Improved' Water in Delhi, 1868-1956', *Indian Economic and Social History Review*, 48 (3) (2011), 425-462.

Barbara J Hawgood, 'Waldemar Mordechai Haffkine, CIE (1860-1930): Prophylactic Vaccination against Cholera and Bubonic Plague in British India', *Journal of Medical Biography*, 15 (1) (2007), 9-19.

C. A. Hutchinson, 'The Asiatic Cholera Epidemic of 1833 in Mexico', *Bulletin of the History of Medicine*, 32 (1) (1958), 1-23.

C. Macnamara, A Treatise on Asiatic Cholera (John Churchill and Sons, 1870).

C. Macnamara, A History of Asiatic Cholera (Macmillan and Co., 1876).

Charles E. Rosenberg, *The Cholera Years: The United States in 1832, 1849 and 1866* (University of Chicago Press, 1962).

Charles E. Rosenberg, 'Cholera in Nineteenth-Century Europe: A Tool for Social and Economic Analysis', *Comparative Studies in Society and History*, 8 (4) (1966), 452-463.

Christopher Hamlin, Cholera: The Biography (Oxford University Press, 2009).

D. K. Singh, 'Clouds of Cholera and Clouds around Cholera, 1817-70', in D. Kumar (ed.) *Disease and Medicine in India. A Historical Overview* (Indian History Congress, 2001), 144–65.

David Arnold, 'Cholera and Colonialism in British India', *Past & Present*, 113 (1986), 118-151.

David Arnold, 'Cholera Mortality in British India, 1817-1947', in Tim Dyson (ed.) *India's Historical Demography* (Curzon Press, 1989), 261-284.

David McLean, 'Protecting wood and killing germs: 'Burnett's Liquid' and the origins of the preservative and disinfectant industries in early Victorian Britain', *Business History*, 52 (2) (2010), 285-305.

Debjani Bhattacharyya, *Empire and Ecology in the Bengal Delta: The Making of Calcutta* (Cambridge University Press, 2018).

Donald B. Cooper, 'The New 'Black Death': Cholera in Brazil, 1855-1856', Social Science History, 10 (4) (1986), 467-488.

Edmund C. Wendt, ed., A Treatise on Asiatic Cholera (William Wood, 1885).

Erwin H. Ackerknecht, 'Anticontagionism between 1821 and 1867', *Bulletin of the History of Medicine*, 22 (5) (1948), 562-593.

Francois Delaporte, *Diseases and Civilization: The Cholera in Paris, 1832* (MIT Press, 1986).

Government of Bombay, *Reports on the Epidemic Cholera which has raged throughout Hindostan and the Peninsula of India* (Jos. Fran. De Jesus, 1819).

H. W. Bellew. The History of Cholera in India from 1862 to 1881 (Trubner and Co., 1885).

I. Zupanov, 'Drugs, Health, Bodies and Souls in the Tropics: Medical Experiments in Sixteenth-Century Portuguese India', *Indian Economic and Social History Review*, 39 (1) (2002), 1-43.

Ira Klein, 'Imperialism, Ecology and Disease: Cholera in India, 1850-1950,' *Indian Economic and Social History Review*, 31 (4) (1994), 491-518.

Ira Klein, 'Cholera: Theory and Treatment in Nineteenth Century India', *Journal of Indian History*, 58 (1980), 35-51.

James Annesley, *Sketches of the most prevalent Diseases of India comprising a Treatise on the Epidemic Cholera of the East* (Thomas and George Underwood, 1825).

James Bryden, Note on the Epidemic Connection of the Cholera of Madras & Bombay with the Cholera Epidemics of the Bengal Presidency (Calcutta, 1871).

James Jameson, *Report on the Epidemick Cholera Morbus as it Visited the Territories subject to the Presidency of Bengal in the Years 1817, 1818 and 1819* (Government Gazette Press, 1820).

James Johnson, The Influence of Tropical Climates (Stockdale, 1813).

Jan Semmelink, Histoire du cholera aux Indies Orientale avant 1817 (Utrecht, 1985).

Jeremy D Isaacs, 'D D Cunningham and the Aetiology of Cholera in British India, 1869-1897,' *Medical History*, 42 (1998), 279-305.

John S. Chambers, *The Conquest of Cholera: America's Greatest Scourge* (Macmillan, 1938).

John Macpherson, *Annals of Cholera from the Earliest Periods to the year 1817* (Ranken and Co., 1872).

John Slight, The British Empire and the Hajj, 1865-1956 (Harvard University Press, 2015).

Julia C. Maitland, Letters from Madras during the Years 1836-1839 (John Murray, 1846).

Leonard Rogers, Cholera and its Treatment (London, 1911).

Leonard Rogers, 'The Forecasting and Control of Cholera Epidemics in India,' *Journal of the Royal Society of Arts*, 75 (3874) (1927), 322-355.

Leonard Rogers, Happy Toil (Frederick Muller, 1950).

Louis Chevalier, *Le Cholera: La Premiere epidemie du XIX siècle* (La Roche-sur-Yon, 1958).

Margaret C. Barnet, 'The 1832 Cholera Epidemic in York', *Medical History*, 16 (1) (1972), 27-39.

M C Furnell, Cholera and Water in India (J & A Churchill, 1887).

Mariko Ogawa, 'Uneasy Bedfellows: Science and Politics in the Refutation of Koch's Bacterial Theory of Cholera', *Bulleting of the History of Medicine*, 74 (4) (2000), 671-707.

Mark Harrison, 'The Great Shift: Cholera Theory and Sanitary Policy in British India, 1867-1879', in Biswamoy Pati and Mark Harrison (eds.) *Society, Medicine and Politics in Colonial India* (Routledge, 2018).

Mark Harrison, 'A Dreadful Scourge: Cholera in Early Nineteenth-Century India', *Modern Asian Studies*, 54 (2) (2020), 502-553.

Maureen Sibbons, 'Cholera and Famine in British India, 1870-1930,' *Centre for Development Studies Swansea Papers in International Development No. 14*, 1995.

Michael Durey, *The Return of the Plague: British Society and the Cholera, 1831-32* (Gill and Macmillan, 1979).

Michael Zeheter, *Epidemics, Empire and Environments: Cholera in Madras and Quebec City, 1818-1910* (University of Pittsburgh Press, 2015).

Myron Echenberg, *Africa in the Time of Cholera: A History of Pandemics from 1817 to the Present* (Cambridge University Press, 2011).

Norman Howard-Jones, 'Cholera Therapy in the Nineteenth Century', *Journal of the History* of Medicine and Allied Sciences, 27 (1972), 373-395.

Norman Longmate, King Cholera: The Biography of a Disease (Hamish Hamilton, 1966).

Pratik Chakrabarti, 'Purifying the River: Pollution and Purity of Water in Colonial Calcutta,' *Studies in History*, 31 (2) (2015), 178-205.

R. J. Morris, Cholera, 1832: The Social Response to an Epidemic (Croom Helm, 1976).

Reginald Orton, An Essay on the Epidemic Cholera of India (Burgess and Hill, 1831).

Richard J. Evans, *Death in Hamburg: Society and Politics in the Cholera Years, 1830-1910* (Clarendon Press, 1987).

Richard J. Evans, 'Epidemics and Revolutions: Cholera in Nineteenth-Century Europe,' *Past* & *Present*, 120 (1988), 123-146.

Richard J. Evans, 'Epidemics and Revolutions: Cholera in Nineteenth-Century Europe,' *Epidemics and Ideas: Essays on the Historical Perception of Pestilence*, eds. Terence Ranger and Paul Slack (Cambridge University Press, 1992), 149-173.

Robert Pollitzer, Cholera (World Health Organization, 1959).

Roderick E. McGrew, 'The First Cholera Epidemic and Social History', *Bulletin of the History of Medicine*, 34 (1) (1960), 61-73.

Roderick E. McGrew, *Russia and the Cholera*, *1823-1832* (University of Wisconsin Press, 1965).

S. L. Kotar and J. E. Gessler, Cholera: A Worldwide History (McFarland & Company, 2014).

Sambhu Nath De, Cholera: Its Pathology and Pathogenesis (Oliver and Boyd, 1961).

Sam Goodman, 'A Great Beneficial Disease': Colonial Medicine and Imperial Authority in J.G. Farrell's *The Siege of Krishnapur*, *Journal of Medical Humanities*, 36 (2015), 141-156.

Saurabh Mishra, 'Hakims and Haiza: Unani Medicine and Cholera in Late Colonial India', in Biswamoy Pati and Mark Harrison (eds.) *Society, Medicine and Politics in Colonial India* (Routledge, 2018).

Savithri P. Nair, *Raja Serfoji II: Science, Medicine and Enlightenment in Tanjore* (Routledge, 2012).

Sheldon Watts, 'From Rapid Change to Stasis: Official Responses to Cholera in British-Ruled India and Egypt: 1860 to c. 1921', *Journal of World History*, 12 (2) (2001), 321-374.

Srabani Sen, 'Indian Cholera: A Myth', *Indian Journal of History of Science*, 47 (3) (2012), 345-374.

Sunasir Dutta and Hayagreeva Rao, 'Infectious Diseases, Contamination Rumors, and Ethnic Violence: Regimental Mutinies in the Bengal Native Army in 1857 India', *Organizational Behavior and Human Decisions*, 127 (2015), 36-47.

Troy Downs, 'Host of Midian: The *Chapati* Circulation and the Indian Revolt of 1857-58', *Studies in History*, 16 (1) (2000), 75-107.

Valeska Huber, 'The Unification of the Globe by Disease? The International Sanitary
Conferences on Cholera, 1851-1894', *The Historical Journal*, 49 (2) (2006), 453-476.
Y. K. Lee, 'Cholera in Early Singapore (Part I) (1819-1849)', *Singapore Medical Journal*, 14 (1) (1973), 42-48.

W. M. Haffkine, *Anti-Cholera Inoculation: Report to the Government of India* (Thacker Spink and Co, 1895).

W. R. Cornish, Report on Cholera in Southern India for the Year 1869 (Madras, 1870).

Waltraud Ernst, *Mad Tales from the Raj: Colonial Psychiatry in South Asia, 1800-58* (Anthem Press, 2012; First edition in 1991).

c) Plague

Aditya Sarkar, 'The Tie that Snapped: Bubonic Plague and Mill Labour in Bombay, 1896-1898,' *International Review of Social History*, 59 (2014), 181-214.

Alok Sheel, 'Bubonic Plague in South Bihar: Gaya and Shahabad Districts, 1900-1924', *Indian Economic and Social History Review*, 35 (4) (1998), pp. 421-442.

Aparna Nair, "An Egyptian Infection': War, Plague and Quarantines of the English East India Company at Madras and Bombay, 1802', *Hygiea Internationlis*, 8 (1) (2009), 7-29.

Avanti, "१८९७चा प्लेग : इतिहासाचे धडे [Marathi article on 1897 plague in Miraj and Kolhapur, India], URL Link: https://aisiakshare.com/node/7893.

B. F. Patell, *History of the Plague in Bombay* (Caxton Works, n.d.).

C. H. James, *Report on the Outbreak of Plague in the Jullundur and Hoshiarpur Districts* (Lahore, 1898).

Carlo M. Cipolla, *Faith, Reason, and the Plague in Seventeenth Century Tuscany* (Harvester Press, 1979).

Carol A. Benedict, *Bubonic Plague in Nineteenth-Century China* (Stanford University Press, 1996).

Charles Creighton, 'Plague in India', *Journal of the Society of Arts*, 53 (2743) (1905), 810-832.

David Arnold, 'Touching the Body: Perspectives on the Indian Plague, 1896-1900,' *Subaltern Studies Vol. V*, ed. Ranajit Guha (Oxford University Press, 1987).

David Arnold, 'Disease, Rumour, and Panic in India's Plague and Influenza Epidemics, 1896-1919', *Empires of Panic: Epidemics and Colonial Anxieties*, ed. Robert Peckham (Hong Kong University Press, 2015), pp. 111-130.

Dileep Mavalankar, 'Indian 'Plague' Epidemic: Unanswered Questions and Key Lessons', *Journal of the Royal Society of Medicine*, 88 (October 1995), p. 547-551.

Guido Alfani and Tommy E. Murphy, 'Plague and Lethal Epidemics in the Pre-Industrial World,' *Journal of Economic History*, 77 (1) (2017), 314-343.

H. M. Birdwood, "The Plague in Bombay," *Journal of the Society for Arts*, 46 (2362) (1898), 305-328.

Hwa-Lung Yu and George Christakos, 'Spatiotemporal Modelling and Mapping of the Bubonic Plague Epidemic in India," *International Journal of Health Geographics*, 5 (12) (2006), 1-15.

Ian Catanach, 'Plague and the Indian Village, 1896-1914', in P. Robb (ed.) *Rural India Land, Power and Society under British Rule,* (Curzon Press, 1983).

Ian Catanach, 'Rats, Lice and Indian History', in John McGuire et al. (eds), *Problems and Methods of Enquiry in South Asian History* (Centre for South and Southeast Asian Studies, University of Western Australia, 1984).

Ian Catanach, 'Poona Politicians and the Plague', in J. Masselos (ed.) *Struggling and Ruling: The Indian National Congress, 1885-1985* (New Delhi, 1987), 198-215.
Ian Catanach, 'Plague and the Tensions of Empire, 1896-1918,' *Imperial Medicine and Indigenous Societies,* ed. David Arnold (Oxford University Press 1989). Ian Catanach, 'South Asian Muslims and the Plague, 1896- c. 1914,' *South Asia: Journal of South Asian Studies*, 22 (S1) (1999), 87-107.

Ian Catanach, 'The 'Globalization' of Disease? India and the Plague', *Journal of World History*, 12 (1) (2001), 131-153.

Ian Catanach, 'The Gendered Terrain of Disaster'?: India and the Plague, c. 1896–1918, *South Asia: Journal of South Asian Studies*, 30 (2) (2007), p. 241-267.

Ira Klein, 'Plague, Policy and Popular Unrest in British India', *Modern Asian Studies*, 22 (4) (1988), 723-755.

J. K. Condon, *The Bombay Plague: A History of the Progress of Plague in the Bombay Presidency from September 1896 to June 1899* (Education Society's Steam Press, 1900).

Kalpish Ratna, Room 000: Narratives of the Bombay Plague (Macmillan India, 2015).

L. F. Hirst. *The Conquest of Plague: A Study of the Evolution of Epidemiology* (Oxford University Press, 1953).

Myron Echenberg, 'Pestis Redux: The Initial Years of the Third Bubonic Plague Pandemic, 1894-1901', *Journal of World History*, 13 (2) (2002), 429-449.

Myron Echenberg, *Plague Ports: The Global Urban Impact of Bubonic Plague, 1894-1901* (New York University Press, 2007).

Norman White, *Twenty Years of Plague in India with Special Reference to the Outbreak of* 1917-18 (Simla, 1920).

Pradip Kumar Bose (Ed.), *Health and Society in Bengal: A Selection from Late 19th Century Bengali Periodicals* (Sage, 2006).

Prashant Kidambi, 'An Infection of Locality: Plague, Pythogenesis and the Poor in Bombay, c. 1896-1905,' *Urban History*, 31 (2) (2004), 249-267.

Projit Bihari Mukharji, 'Cat and Mouse: Animal Technologies, Trans-Imperial Networks and Public Health from Below, British India, c. 1907-1918,' *Social History of Medicine*, 31 (3), 510-532.

R. Nathan, The Plague in India, 1896, 1897, Vol II (Simla, 1898).

Rajnarayan Chandavarkar, 'Plague Panic and Epidemic Politics in India, 1896-1914,' *Epidemics and Ideas: Essays on the Historical Perception of Pestilence*, eds. Terence Ranger and Paul Slack (Cambridge University Press, 1992), 203-240.

Robert Pollitzer, Plague (World Health Organization, 1954).

S. C. Seal, *Plague: Conquest and Eradication in India* (Indian Council of Medical Research, 1987).

U. R. Ananthamurthy, *Samskara: A Rite for a Dead Man* (Oxford University Press, 1976, translated by A. K. Ramanujan; originally published in Kannada in 1965).

Vinayak Chaturvedi, 'The Making of a Peasant King in Colonial Western India: The Case of Ranchod Vira,' *Past & Present*, 192 (2006), 155-185.

Vempalli Raj Mahammadh, 'Plague Mortality and Control Policies in Colonial South India, 1900-47', *South Asia Research*, 40 (3) (2020), 1-21.

W. F. Gatacre, Report of the Bubonic Plague in Bombay (Times of India Steam Press, 1897).

W. G. Liston, 'Plague, Rats, and Fleas', Indian Medical Gazette (February 1905), p. 43-49.

W. J. Simpson, A Treatise on Plague (Cambridge University Press, 1905).

d) Influenza

Alfred W. Crosby, 'Influenza', *Cambridge History of Human Disease*, ed. Kenneth Kiple (Cambridge University Press, 1993), 807-811.

Alfred Crosby, *America's Forgotten Pandemic: The Influenza of 1918* (Cambridge University Press, 2003, 2nd Edition).

Amartya Sen, 'Surplus Labour in India: A Critique of Schultz's Statistical Test' and 'Surplus Labour in India: A Rejoinder', *The Economic Journal*, 77 (305) (1967), 154-161 & 163-165.

Amir Afkhami, 'Compromised Constitutions: The Iranian Experience with the 1918 Influenza Pandemic', *Bulletin of the History of Medicine*, 77 (2) (2003), 367-392.

Christopher Murray, Aland D Lopez, Brian Chin, Dennis Feehan and Kenneth H Hill, 'Estimation of Potential Global Pandemic Influenza Mortality on the Basis of Vital Registry Data from the 1918-20 Pandemic: A Quantitative Analysis,' *The Lancet*, 368 (December 23/30) (2006), 2211-2218.

Dave Donaldson and Daniel Keniston, 'Dynamics of a Malthusian Economy: India in the Aftermath of the 1918 Influenza', *Draft paper*.

David Arnold, 'Looting, Grain Riots and Government Policy in South India 1918', Past & Present 84 (1) (1979), 111-145.

David Arnold, 'Disease, Rumour, and Panic in India's Plague and Influenza Epidemics, 1896-1919', *Empires of Panic: Epidemics and Colonial Anxieties*, ed. Robert Peckham (Hong Kong University Press, 2015), pp. 111-130.

David Arnold, 'Death and the Modern Empire: The 1918-19 Influenza Epidemic in India', *Transactions of the Royal Historical Society*, 29 (2019), 181-200.

David Hardiman, 'The Influenza Epidemic of 1918 and the *Adivasis* of Western India', *Social History of Medicine*, 25 (3) (2012), 644-664.

Gina Kolata Flu: The Story of the Great Influenza Pandemic of 1918 and the Search for the Virus that Caused It (Touchstone, 1999).

Howard Phillips and David Killingray, 'Introduction', *The Spanish Influenza Pandemic of 1918-19: New Perspectives*, eds. Howard Phillips and David Killingray (Routledge, 2003), 1-25.

I. D. Mills. 'The 1918-19 Influenza Pandemic- The Indian Experience,' *Indian Economic and Social History Review*, 23 (1) (1986), 1-40.

Ida Milne, *Stacking the Coffins: Influenza, War and Revolution in Ireland, 1918-19* (Manchester University Press, 2018).

James Fenske, Bishnupriya Gupta and Song Yuan, 'Demographic shocks and women's labour market participation: Evidence from the 1918 influenza pandemic in India', *CAGE Working Paper No. 494*, July 2020, Warwick University.

John Barry, *The Great Influenza: The Story of the Deadliest Pandemic in History* (Viking, 2004).

Kenneth Hill, 'Influenza in India 1918: Excess Mortality Reassessed,' *Genus* 67 (2) (2011), 9-29.

Lalit Kant and Randeep Guleria, 'Pandemic Flu, 1918: After Hundred Years, India is as vulnerable', *Indian Journal of Medical Research*, 147 (March 2018), 221-224.

Laura Spinney, 'How the Spanish Flu of 1918 changed India', *The Caravan*, 19th October, 2018.

Lucy Taska, 'The Masked Disease: Oral History, Memory and the Influenza Pandemic, 1918-19', *Memory and History in Twentieth-Century Australia*, eds. Kate Darian-Smith and Paula Hamilton (Oxford University Press, 1994), 77-91.

Madhu Singh, 'Bombay Fever/Spanish Flu: Public Health and Native Press in Colonial Bombay, 1918-19', *South Asia Research*, 41 (1) (2020), 1-18.

Magda Fahrni (Ed.), *Epidemic Encounters: Influenza, Society and Culture in Canada, 1918-20* (University of British Columbia Press, 2012).

Maura Chhun, *Death and Disorder: The 1918-19 Influenza Pandemic in British India*, Doctoral Dissertation (University of Colorado at Boulder, 2015).

Mridula Ramanna, 'Coping with the Influenza Pandemic: The Bombay Experience', *The Spanish Influenza Pandemic of 1918-1919: New Perspectives*, eds. David Killingray and Howard Phillips (Routledge, 2003), pp. 86-98.

Norman White, *A Preliminary Report on the Influenza Pandemic of 1918 in India* (Government of India Press, 1919).

Norman White, 'Retrospect', *Transactions of the Royal Society of Tropical Medicine and Hygiene*, 47 (6) (1953), 441-450.

Olivia Reyes, Elizabeth C. Lee, Pratha Sah, Cecile Viboud, Siddharth Chandra and Shweta Bansal, 'Spatiotemporal Patterns and Diffusion of the 1918 Influenza Pandemic in British India', *American Journal of Epidemiology* 187 (12) (2018), 2550-2560.

Robert Barro, Jose Ursua and Joanna Weng, 'The Coronavirus and the Great Influenza Epidemic: Lessons from the 'Spanish Flu' for the coronavirus' potential effects on mortality and economic activity', *American Enterprise Institute Economics Working Paper*, 2020-02 (March 2020).

Ruby Bala, 'The Spread of Influenza Epidemic in the Punjab (1918-1919)', *Proceedings of the Indian History Congress*, 72 (Part 1) (2011), 986-996.

Siddharth Chandra and Eva Kassens-Noor, 'The Evolution of Pandemic Influenza: Evidence from India, 1918-19,' *BMC Infectious Diseases*, 14 (510) (2014), 1-10.

T. V. Sekher, 'Public Health Administration in Princely Mysore: Tackling the Influenza Pandemic of 1918,' *India's Princely Sates: People, Princes and Colonialism*, eds. Waltraud Ernst and Biswamoy Pati (Primus Books, 2007), pp. 194-211.

T. W. Schultz. *Transforming Traditional Agriculture* (Yale University Press, 1964), Chapter4.

T. W. Schultz. 'Significance of India's 1918-19 losses of agricultural labour- a reply', *The Economic Journal*, 77 (305), 161-163.

Thomas P. Herriot, *The Influenza Pandemic, 1918, as Observed in the Punjab, India* (MD Thesis, University of Edinburgh, 1920).

e) Miscellaneous

Achintya Kumar Datta, 'Black Fever in Bihar: Experiences and Responses', *Economic and Political Weekly*, 43 (12-13) (2008).

Ajay K. Goyal, Vijay Pal and Paritosh Malviya, *Jaivik Yuddh: Ek Parichay* (Studera Press, 2017).

Angus Maddison, *Contours of the World Economy, 1-2030 AD* (Oxford University Press, 2007).

Anil Kumar, Medicine and the Raj: British Medical Policy in India, 1835-1911 (Sage, 1998).

Aparna Nair, 'Vaccination against *Vasoori*: Eradicating Smallpox in the 'model' princely state of Travancore, 1804-1946,' *Indian Economic and Social History Review*, 54 (4) (2019), 361-386.

Arabinda Samanta, 'Crop, Climate and Malaria: Ecological Construction of an Epidemic in Colonial Bengal', *Economic & Political Weekly*, 36 (52) (2001), 4887-4890.

B. Eswara Rao, 'From Rajayak s(h)ma ('Disease of kings') to 'Blackman's Plague': Perceptions on

prevalence and aetiology of tuberculosis in the Madras Presidency, 1882–1947,' *Indian Economic and Social History Review*, 43 (4) (2006), 457-485.

Christiana Bastos, 'Borrowing, Adapting, and Learning the Practices of Smallpox: Notes from Colonial Goa", *Bulletin of the History of Medicine*, 83 (1) (2009), 141-163.

Christophe Guilmoto, 'Towards a new demographic equilibrium: The inception of demographic transition in south India', *Indian Economic and Social History Review*, 29 (3) (1992), 247-289.

Christopher Bayly, *The Birth of the Modern World*, 1780-1914: Global Connections and Comparisons (Blackwell, 2004).

David Arnold (Ed.), *Imperial Medicine and Indigenous Societies* (Oxford University Press 1989).

David Hardiman and Projit B. Mukharji (Eds.), *Medical Marginality in South Asia* (Routledge, 2012).

Deepak Kumar (Ed.), Disease and Medicine in India: A Historical Overview (Tulika, 2001).

Dominik Wujastyk, "'A pious fraud": the Indian claims for pre-Jennerian smallpox vaccination', in G J Meulenbeld and D Wujastyk (eds), *Studies on Indian medical history*, Groningen, Egbert Forsten, 1987, 131–67.

Gerard Vallee (Ed.), Florence Nightingale on Health in India (Wilfrid Laurier, 2006).

Guenter B. Risse, 'History of Western Medicine from Hippocrates to Germ Theory', *The Cambridge World History of Human Disease*, ed. Kenneth Kiple (Cambridge University Press, 1993), 11-19.

Harish Naraindas, 'Crisis, Charisma and Triage: Extirpating the Pox,' *Indian Economic and Social History Review*, 40 (4) (2003), 425-457.

Ira Klein, 'Malaria and Mortality in Bengal, 1840-1921', *Indian Economic and Social History Review*, 9 (2) (1972), 132-160.

Ira Klein, 'Development and Death: Reinterpreting Malaria, Economics and Ecology in British India', *Indian Economic and Social History Review*, 38 (2) (2001), 147-179.

Jayant Banthia and Tim Dyson, 'Smallpox and the impact of vaccination among the Parsees of Bombay,' *Indian Economic and Social History Review*, 37 (1) (2000), 27-50.

Jharna Gourlay, Florence Nightingale and the Health of the Raj (Ashgate, 2003).

John Rhodes, *The End of Plagues: The Global Battle Against Infectious Disease* (Palgrave Macmillan, 2013).

K. S. James and S. Irudaya Rajan, 'Short-run variation in vital events in Kerala: The role of economic factors', *Indian Economics & Social History Review*, 35 (1) (1998), 53-68.

Kalpish Ratna, Uncertain Life and Sure Death: Medicine and Mahamaari in Maritime Mumbai (Maritime History Society, 2008).

Lakshmibai Tilak, Smritichitre [Translated by Shanta Gokhale, Speaking Tiger, 2017].

Madhuri Sharma, *Indigenous and Western Medicine in Colonial India* (Cambridge University Press and Foundation Press, 2012).

Mark Harrison, 'Quarantine, Pilgrimage, and Colonial Trade: India, 1866-1900,' *Indian Economic and Social History Review*, 29 (2) (1992), 117-144.

Mark Harrison, *Public Health in British India: Anglo-Indian Preventive Medicine* (Cambridge University Press, 1994).

Mark Harrison, *Climates and Constitutions: Health, Race, Environment and British Imperialism in India* (Oxford University Press, 1999).

Mark Harrison, *Medicine in an Age of Commerce and Empire: Britain and its Tropical Colonies, 1660-1830* (Oxford University Press, 2010).

Merle Eisenberg and Lee Mordechai, 'The Justinianic Plague and Global Pandemics: The Making of the Plague Concept', *American Historical Review*, Vol. 125 (5), pp. 1632-1667.

Mridula Ramanna, *Western Medicine and Public Health in Colonial Bombay*, 1845-1895 (Orient Longman, 2002).

Mridula Ramanna, 'Women Physicians as Vital Intermediaries in Colonial Bombay', *Economic and Political Weekly*, 43 (12-13) (2008).

Mridula Ramanna, Health Care in Bombay Presidency, 1896-1930 (Primus Books, 2012).

Nancy Gallagher, 'Islamic and Indian Medicine', *The Cambridge World History of Human Disease*, ed. Kenneth Kiple (Cambridge University Press, 1993), 27-34.

Nandini Bhattacharya, *Contagion and Enclaves: Tropical Medicine in Colonial India* (Liverpool University Press, 2012).

Nico Voigtlander and Hans-Joachim Voth, 'Persecution Perpetuated: The Medieval Origins of Anti-Semitic Violence in Nazi Germany', *Quarterly Journal of Economics*, 127 (3) (2012), pp. 1339-1392.

Niels Brimnes, 'Variolation, Vaccination and Popular Resistance in Early Colonial South India', *Medical History*, 48 (2) (2004), 199-228.

Niels Brimnes, 'Vikings against Tuberculosis: The International Tuberculosis Campaign in India, 1948-1951', *Bulletin of the History of Medicine*, 81 (2) (2007), 407-430.

Niels Brimnes, 'Fallacy, Sacrilege, Betrayal and Conspiracy: The Cultural Construction of Opposition to Immunisation in India," in *The Politics of Vaccination: A Global History,* edited by Christine Holmberg, Stuart Bulme and Paul Greenough (Manchester United Press, 2017).

Norman Howard-Jones, *The Scientific Background of the International Sanitary Conferences*, 1851-1938 (World Health Organization, 1975).

Peter Sarris, 'The Justinianic Plague: Origins and Effects,' *Continuity and Change*, 17 (2) (2002), 169-182.

Poonam Bala, *Imperialism and Medicine in Bengal: A Socio-Historical Perspective* (Sage, 1991).

Projit Bihari Mukharji, *Nationalizing the Body: The Medical Market, Print and Daktari Medicine* (Anthem Press, 2009).

Ralph Nicholas, 'The Goddess Sitala and the Epidemic Smallpox in Bengal', *Journal of Asian Studies*, 41 (1) (1981), pp. 21-44.

Ravindran Gopinath, *Historical Demography and Agrarian Regimes* (Orient Blackswan, 2010).

Ritika Prasad, *Tracks of Change: Railways and Everyday Life in Colonial India* (Cambridge University Press, 2015).

Robert Peckham, Epidemics in Modern Asia (Cambridge University Press, 2016).

Rohan Deb Roy, 'An Awful, Unseen Visitant': The Return of Burdwan Fever', *Economic* and *Political Weekly*, 43 (12-13) (2008).

Ronald Ross, The Prevention of Malaria (E. P. Dutton and Company, 1910).

S. P. James, Smallpox and Vaccination in British India (Thacker, Spink and Co, 1909).

Sagan Deep Kaur and Lakhvir Singh, 'Identification of Mosquitoes, Nature of Diseases and Treatment in Early Sanskrit Literature', *Indian Journal of History of Science*, 52 (3) (2017), 243-250.

Samiksha Sehrawat, Colonial Medical Care in North India: Gender, State and Society, c. 1840-1920 (Oxford University Press, 2013).

Sanjoy Bhattacharya, 'Re-Devising Jennerian Vaccines?: European Technologies, Indian Innovation and the Control of Smallpox in South Asia, 1850-1950', *Social Scientist*, 26 (11/12) (1998), 27-66.

Sanjoy Bhattacharya, Mark Harrison and Michael Worboys, *Fractured States: Small Pox, Public Health and Vaccination Policy, 1800-1947* (Orient Longman, 2005).

Sasha, Social History of Epidemics in the Colonial Punjab (Partridge, 2014).

Saurabh Mishra, *Pilgrimage, Politics and Pestilence: The Haj from the Indian Subcontinent,* 1860-1920 (Oxford University Press, 2011).

Saurabh Mishra, *Beastly Encounters of the Raj: Livelihoods, Livestock, and Veterinary Health in North India, 1790-1920* (Manchester University Press, 2015).

Seema Alavi, Islam and Healing: Loss and Recovery of an Indo-Muslim Medical Tradition (Palgrave, 2008).

Sheila Zurbrigg, *Malaria in Colonial South Asia: Uncoupling Disease and Destitution* (Routledge, 2010).

Sheldon Watts, 'British Development Policies and Malaria in India, 1897-c. 1929', Past & Present, 165 (1999), 141-181.

Sonia Shah, *The Fever: How Malaria Has Ruled Humankind for 500,000 Years* (Picador, 2010).

Sukhdev Singh Sohal, 'Revisiting Smallpox Epidemic in Punjab (c. 1850- c. 1901)', *Social Scientist* 43 (1/2) (2015), 61-76.

Sunil Amrith, 'Food and Welfare in India, c. 1900-50,' *Comparative Studies in Society and History* 50 (4) (2008), 1010-35.

Sujata Mukherjee, 'Environmental thoughts and malaria in colonial Bengal: A study in social response', *Economic and Political Weekly*, 43 (12-13) (2008).

Upamanyu Pablo Mukherjee, Natural Disasters and Victorian Empire: Famines, Fevers and the Literary Cultures of South Asia (Palgrave Macmillan, 2013).

Tajen Dabi, 'Medicine in British Frontier Policy: Disease, Epidemics and Dispensaries in Arunachal Pradesh, c. 1912-47', *Indian Historical Review*, 45 (1) (2018), 124-150.

Tirthankar Roy, Natural Disasters and Indian History (Oxford University Press, 2012).

V. R. Muraleedharan, 'Development of preventive health care in the Madras Presidency: The case of malaria during the Inter-War Years', in *The South Indian Economy* edited by Sabyasachi Bhattacharya, Sumit Guha, Raman Mahadevan, Sakti Padhi, D. Rajasekhar and G. N. Rao, (Oxford University Press, 1991), 268-292.

Vera Anstey, *The Economic Development of India* (Longmans, 3rd ed., 1942).

11. References

Afkhami, A. 2003. "Compromised Constitutions: The Iranian Experience with the 1918 Influenza Pandemic", *Bulletin of the History of Medicine*, Vol. 77 (2), pp. 367-392.

Arnold, D. 1979. "Looting, Grain Riots and Government Policy in South India 1918", Past & Present, Vol. 84 (1), pp. 111-145.

Arnold, D. 1989. "Cholera Mortality in British India, 1817-1947." In T. Dyson (Ed.), *India's Historical Demography: Studies in Famine, Disease and Society* (pp. 261-284). London: Curzon Press.

Arnold, D. 1993. *Colonizing the Body: State Medicine and Epidemic Disease in Nineteenth-Century India*. Berkeley: University of California Press.

Arnold, D. 2019. "Death and the Modern Empire: The 1918-19 Influenza Epidemic in India", *Transactions of the Royal Historical Society*, Vol. 29, pp. 181-200.

BACSA. 1992. South Park Street Cemetery, Calcutta: Register of Graves and Standing Tombs from 1767. Putney: BACSA.

Barro, R. J., Ursua, J. F. and Cox, D. 2020. "The Coronavirus and the Great Influenza epidemic: Lessons from the Spanish Flu for the coronavirus' potential effects on mortality and economic activity", *AEI Working Paper 2020-02*, American Enterprise Institute.

Catanach, I. 2001. "The 'Globalization' of Disease? India and the Plague", *Journal of World History*, Vol. 12 (1), pp. 131-153.

Chandra, S., Kuljanin, G. and Wray, J. 2012. "Mortality from the Influenza Pandemic of 1918-19: The Case of India", *Demography*, Vol. 49 (3), pp. 857-865.

Cooper, D. B. 1986. "The New 'Black Death': Cholera in Brazil, 1855-1856", *Social Science History*, Vol. 10 (4), pp. 467-488.

Creighton, C. 1905. "Plague in India", *Journal of the Society for Arts*, Vol. 53 (2743), pp. 810-832.

Davis, K. 1951. The Population of India and Pakistan. Princeton: Princeton University Press.

Dyson, T. 1989. "The Historical Demography of Berar, 1881-1980." In T. Dyson (Ed.), *India's Historical Demography: Studies in Famine, Disease and Society* (pp. 150-196). London: Curzon Press.

Dyson, T. 2004. "India's Population: The Past". In T. Dyson, R. Cassen, & L. Visaria (Eds.), *Twenty-First Century India: Population, Economy, Human Development and the Environment* (pp. 15–31). Oxford University Press.

Dyson, T. 2018. *A Population History of India: From the First Modern People to the Present Day*. Delhi: Oxford University Press.

Echenberg, M. 2011. *Africa in the Time of Cholera: A History of Pandemics from 1817 to the Present.* Cambridge: Cambridge University Press.

Hardiman, D. 2012. "The Influenza Epidemic of 1918 and the Adivasis of Western India", *Social History of Medicine*, Vol. 25 (3) pp. 644-664.

Hamlin, C. 2009. Cholera: The Biography. Oxford: Oxford University Press.

Hill, K. 2011. "Influenza in India 1918: Excess Mortality Reassessed", *Genus*, Vol. 67 (2), pp. 9-29.

Hirst, L. F. 1953. The Conquest of Plague. Oxford University Press.

GoI. 1955. Census of India 1951, Vol. 1, Part 1-B, Appendix IV 'Famine and Pestilence', Government of India.

Gopinath, R. 2010. *Historical Demography and Agrarian Regimes*. Hyderabad: Orient Blackswan.

James, K. S. and S. Irudaya Rajan. 1998. "Short-run variation in vital events in Kerala: The role of economic factors", *Indian Economics & Social History Review*, Vol. 35 (1), pp. 53-68.

Johnson, N. P. A. S. and Mueller, J. 2002. "Updating the Accounts: Global Mortality of the 1918-20 'Spanish' Influenza Pandemic", *Bulletin of the History of Medicine*, Vol. 76 (1), pp. 105-115.

Johnston, W. 2019. "Cholera and the Environment in Nineteenth-Century Japan," Cross Currents: East Asian History and Culture Review, Vol. 30.

Jordan, E. O. 1927. Epidemic Influenza: A Survey. American Medical Association.

Katona, P. and Katona-Apte, J. 2008. "The Interaction between Nutrition and Infection", *Clinical Infectious Diseases*, Vol. 46 (10), pp. 1582-1588.

Khwaja, A., Mian, A. and Bharadwaj, P. 2008. "The Big March: Migratory Flows after the Partition of India," *Economic & Political Weekly*, Vol. 43 (35), pp. 39-49.

Kiple, K. 1985. "Cholera and Race in the Caribbean", *Journal of Latin American Studies*, Vol. 17 (1), pp. 157-177.

Klein, I. 1973. "Death in India, 1871-1921," *Journal of Asian Studies*, Vol. 32 (4), pp. 639-659.

Klein, I. 1988. "Plague, Policy and Popular Unrest in British India," *Modern Asian Studies*, Vol. 22 (4), pp. 723-755.

Klein, I. 1990. "Population Growth and Mortality in British India, Part 2: The Demographic Revolution", *Indian Economic and Social History Review*, Vol. 27 (1), pp. 33-63.

Llopis, A and Halbrohr, J. 1991. "Historical Background of Cholera in the Americas", *Epidemiological Bulletin*, Vol. 12 (1), pp. 10-12.

Maddison, A. 2007. *The Contours of the World Economy, 1-2030 AD*. New York: Oxford University Press.

Maharatna, A. 1996. *The Demography of Famines: An Indian Historical Perspective*. Delhi: Oxford University Press.

Marten, J. T. 1923. Census of India, 1921, Vol. 1 Part 1. Calcutta: Government of India.

McCarthy, J. A. 1976. "Nineteenth-Century Egyptian Population," *Middle Eastern Studies*, Vol. 12 (3), pp. 1-39.

Mills, I. D. 1986. "The 1918-19 Influenza Pandemic: The Indian Experience," *Indian Economic and Social History Review*, Vol. 23 (1), pp. 1-40.

Murray, C. J. L., Lopez, A. D., Chin, B., Feehan, D. and Hill, K. H. 2006. "Estimation of potential global pandemic influenza mortality on the basis of vital registry data from the 1918-20 pandemic: A quantitative analysis", *Lancet* Vol. 368, pp. 2211-18.

Parthasarathy, B., Munot, A.A. and Kothawale, D.R. 1995. "Monthly and seasonal rainfall series for All-India homogeneous regions and meteorological subdivisions:1871-1994." Contributions from Indian Institute of Tropical Meteorology, Research Report RR-065, Pune. URL Link: <u>http://cola.gmu.edu/india/partha.subdiv.html</u>

Patterson, K. D. and Pyle, G. F. 1991. "Updating the Accounts: Global Mortality of the 1918-20 'Spanish' Influenza Pandemic," *Bulletin of the History of Medicine*, Vol. 65 (1), pp. 4-21.

Pollitzer, R. 1954. Plague. Geneva: World Health Organization.

Pollitzer, R. 1959. Cholera. Geneva: World Health Organization.

Ramanna, M. 2003. "Coping with the Influenza Pandemic: The Bombay Experience", in The

Spanish Influenza Pandemic of 1918-1919: New Perspectives, eds. David Killingray and

Howard Phillips, Routledge, pp. 86-98.

Reyes, O., Lee, E. C., Sah, P., Viboud, C., Chandra, S., Bansal, S. 2018. "Spatiotemporal Patterns and Diffusion of the 1918 Influenza Pandemic in British India", *American Journal of Epidemiology*, Vol. 187 (12), pp. 2550–2560.

Rogers, L. 1911. Cholera and Its Treatment. London: Oxford University Press.

Rogers, L. 1927. "The Forecasting and Control of Cholera Epidemics in India," *Journal of the Royal Society of Arts*, Vol. 75 (3874), pp. 322-355.

Roy, T. 2012. Natural Disasters and Indian History. New Delhi: Oxford University Press.

Seal, S. C. 1987. *Plague: Conquest and Eradication in India*. New Delhi: Indian Council of Medical Research.

Seavoy, R. E. 1986. Famine in Peasant Societies. New York: Greenwood Press.

Simpson, W. J. 1905. A Treatise on Plague. Cambridge: Cambridge University Press.

Sivasubramonian, S. 2000. *The National Income of India in the Twentieth Century*. Delhi: Oxford University Press.

Speck, R. 1993. "Cholera". In Kenneth Kiple (Ed.), *The Cambridge World History of Human Disease* (pp. 642-649). Cambridge: Cambridge University Press.

Stanke, C., Kerac, M., Prudhomme, C., Medlock, J. and Murray, V. 2013. "Health Effects of Drought: A Systematic Review of the Evidence." *PLOS Currents Disasters*. Jun 5.

Tumbe, C. 2016. "Urbanisation, Demographic Transition and the Growth of Cities in India, 1870-2020." IGC Working Paper No. C-35205-INC-1.

Tumbe, C. 2019. "Corpus Linguistics, Newspaper Archives and Historical Research Methods", *Journal of Management History*, Vol. 25 (4), pp. 533-549.

Tumbe, C. 2020. *The Age of Pandemics, 1817-1920: How they Shaped India and the World.* Noida: Harper Collins.

White, Norman. 1919. *A Preliminary Report on the Influenza Pandemic of 1918 in India*. Simla: Government of India.

Yu, H and Christakos, G. 2006. "Spatiotemporal Modelling and Mapping of the Bubonic Plague Epidemic in India," *International Journal of Health Geographics*, Vol. 5 (12), p. 1-15.